

ISSUES TO ADDRESS...

PLASTIC DEFORMATION and DISLOCATIONS

- * Dislocation motion
- * Slip in:

-single crystals

-polycrystalline materials

* Dislocation motion and strength

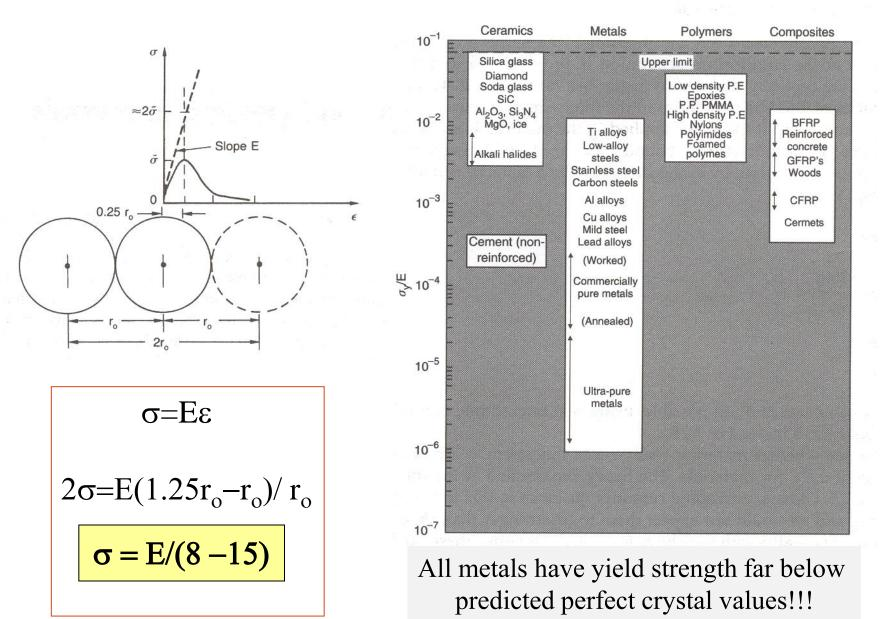
• HOW TO INCREASE MATERIALS STRENGTH?

- * Grain size reduction
- * Solid-solution strengthening
- * Strain hardening

HEATING and STRENGTH

- * Recovery
- * Recrystallization
- * Grain Growth

The Strength of Perfect Crystal



The Concept

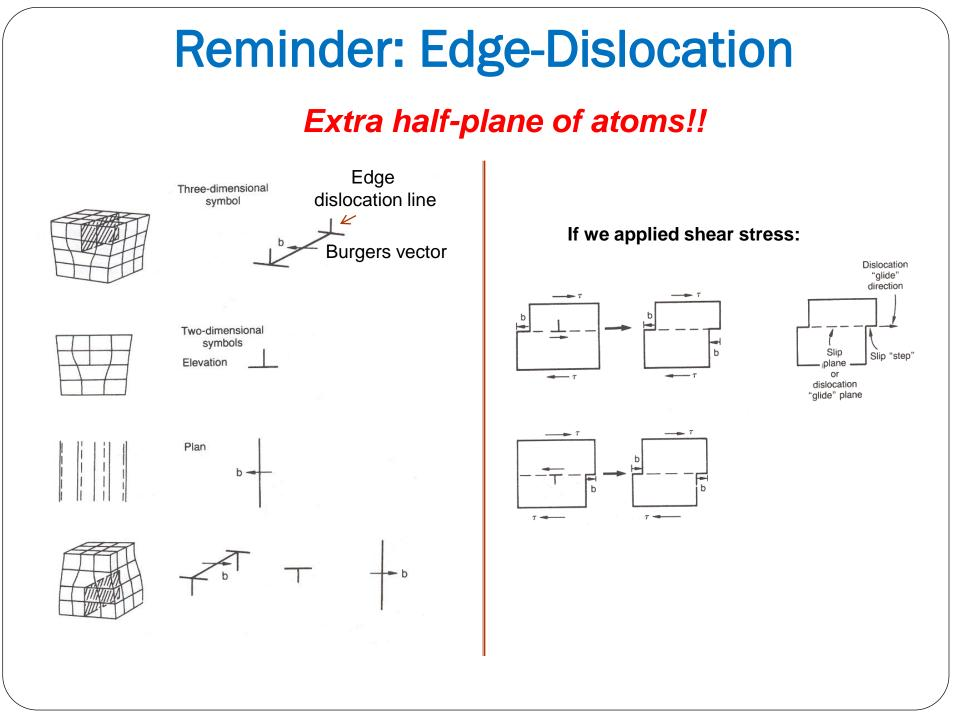
• Why plastic deformation occurs at stresses that are much smaller than the theoretical strength of perfect crystals?

• Why metals could be plastically deformed?

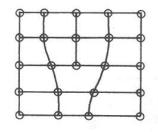
• Why the plastic deformation properties could be changed to a very large degree, for example by forging, without changing the chemical composition?

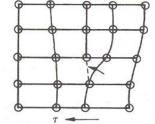
•These questions can be answered based on the idea proposed in 1934 by *Taylor, Orowan and Polyani*:

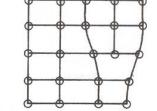
Plastic deformation is due to the motion of a large number of dislocations




How does Edge Dislocation Move?

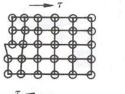


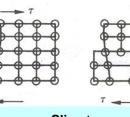




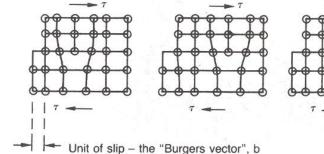
Only the atoms bonds at the center Of dislocation *break* and *restore* to allow the dislocation to move







Slip step: permanent deformation

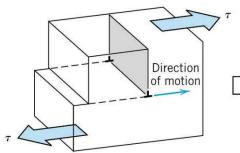


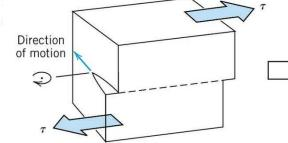
Introduction of the dislocation into a crystal, its *migration* (slip) through its volume and *expulsion* at the crystal surface lead to material *plastic deformation*

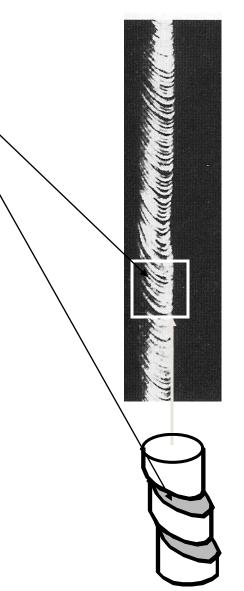
The lower half of the crystal slips by a distance **b** under the upper part

Slip and Deformation

Thus in both cases slip leads to the material plastic deformation, e.g. permanent step formation on the crystal surface







Plastically stretched Zinc single crystal.

Slip and Deformation: Conclusion

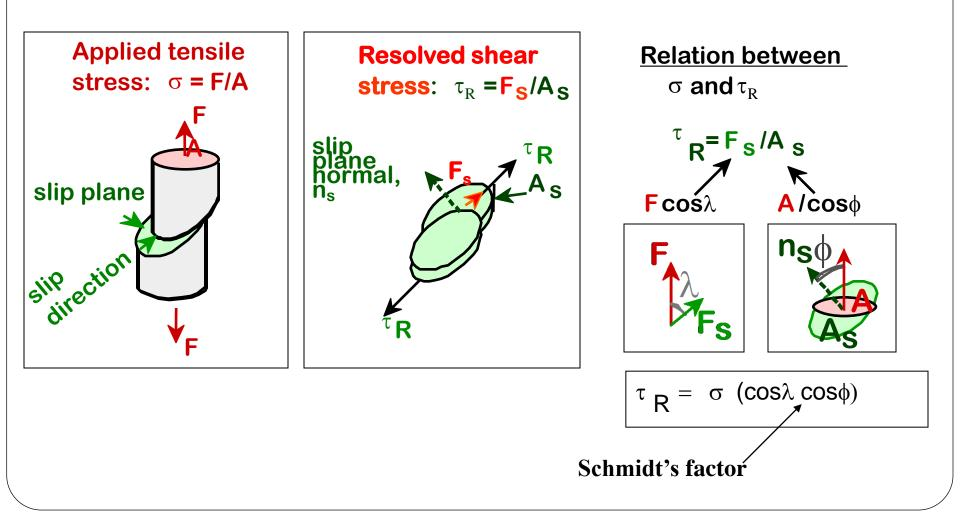
- Dislocations are the elementary carriers of plastic flow thus they <u>define material mechanical properties</u>
- Dislocations allow deformation at much lower stress than in a perfect crystal because slip <u>does not require all bonds</u> across the slip line to break simultaneously, but only small fraction of the bonds are broken at any given time.

Some theory: Schmidt's Law

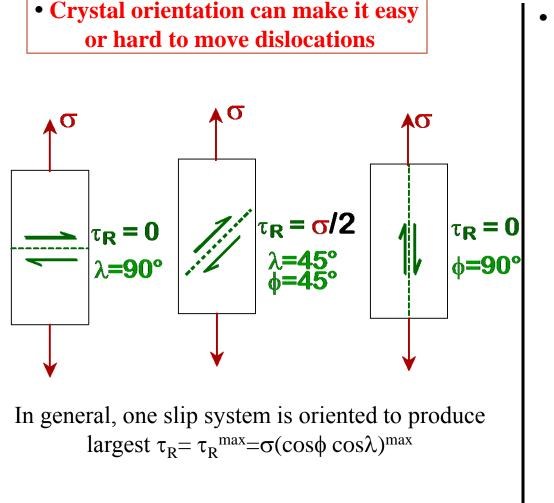
 In order for a dislocation to move in its slip system, a shear force, so-called, resolved stress, acting in the <u>slip direction</u> must be produced by the applied force.

SLIP IN SINGLE CRYSTAL: Resolved Shear Stress

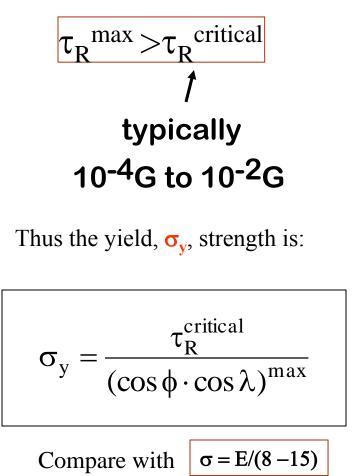
• Crystals slips in particular direction on particular plane due to a **resolved** shear stress, τ_R , i.e. shear stress applied along these plane and direction



Critical Resolved Shear Stress



• Condition for dislocation motion:



In this space we operate with crystallographic directions. Typically, we need to calculate the angle between crystallographic directions, [u v w] and $[u^* v^* w^*]$, within a certain crystal. By using full expressions of these vectors, namely, $r = ua_1 + va_2 + wa_3$ and $r^* = u^*a_1 + v^*a_2 + w^*a_3$, we find:

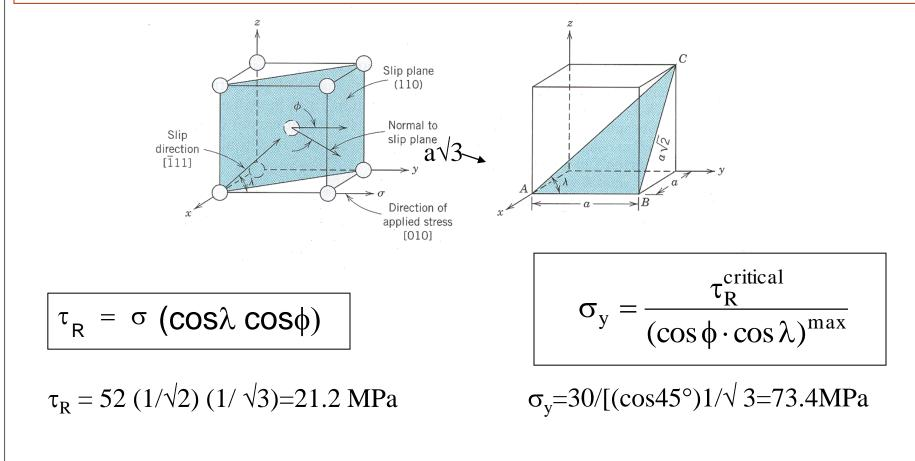
$$\cos\varphi = \frac{\mathbf{r} \cdot \mathbf{r}^{*}}{|\mathbf{r}| \cdot |\mathbf{r}^{*}|} = \frac{(ua_{1} + va_{2} + wa_{3})(u^{*}a_{1} + v^{*}a_{2} + w^{*}a_{3})}{\sqrt{(ua_{1} + va_{2} + wa_{3})(ua_{1} + va_{2} + wa_{3})}\sqrt{(u^{*}a_{1} + v^{*}a_{2} + w^{*}a_{3})(u^{*}a_{1} + v^{*}a_{2} + w^{*}a_{3})}}$$

e.g. between [010] and [-111] in BCC: $\cos\lambda = \frac{1}{\sqrt{3}}$ Or between [110] and [010] in BCC: $\cos\phi = \frac{1}{\sqrt{2}}$

Typical Problem

• A single crystal of BCC iron. Tensile stress (52MPa) is applied along [010] direction. Compute the resolved shear stress along (110) plane and [-111] direction.

• For the same slip system and direction of the applied tensile stress, calculate the magnitude of the applied tensile stress necessary to initiate yielding if critical resolved shear stress known to be equal to 30MPa



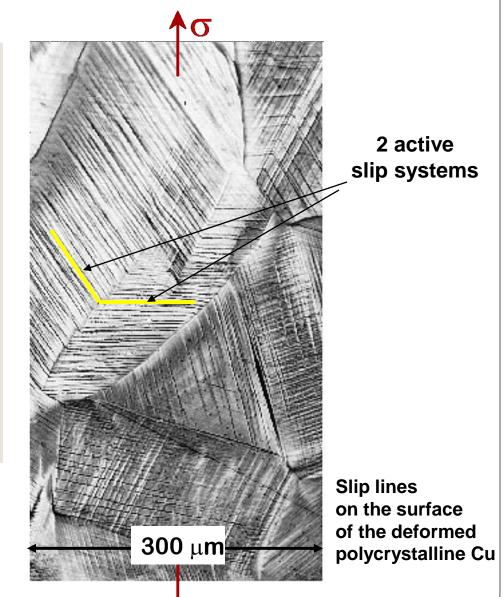
Dislocation Motion in Polycrystalline Materials

• Polycrystalline materials involve numerous number of *randomly* oriented crystals (grains).

• Thus slip planes & directions, as well as t_R *change* from one grain to another.


• The crystal with the largest τ_R yields first, other (less favorably oriented) crystals yield later.

• As a result polycrystalline metals are typically *stronger* than single crystals



Plastic Deformation in Polycrystalline Materials

 It is important that deformation of grains is constrained by grain boundaries, which maintain their integrity and coherency (i.e. typically do not come apart and open during deformation). Thus even though a single grain may be favorable oriented for slip, it cannot deform until the less favorable adjacent grains are also capable to slip. adjacent (and less favorably oriented) grains are capable of slip also. For large deformation the shape of the individual crystals changes but the grain boundaries do not come apart.



Result could be **anisotropy** in σ_{y} Initially equi-axed grains elongated in direction of the applied shear stress

Before deformation

After deformation

Conclusion: Material Strength & Dislocations Movement

- Thus dislocations are *imperfections* in the crystal lattice, which are mobile and *can move* through the lattice when stress is applied.
- They have extremely *important effects* on the materials *properties*
- In particular, on the mechanical strength, since they are the mechanism by which materials yield and plastically deform.

•Metals are *strengthened* by making it more *difficult to move* dislocations.

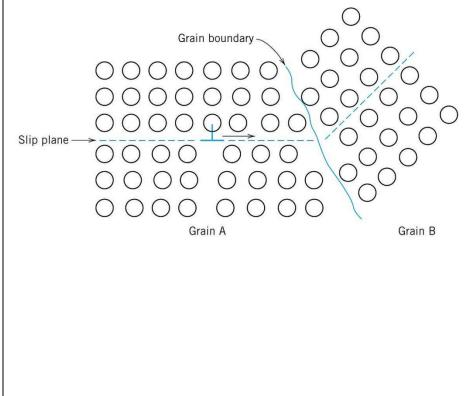
STRATEGIES FOR MATERIALS STRENGTHENING

- 1: **REDUCTION of GRAIN SIZE** increase surface of grain boundary which acts a barrier for the dislocation motion
- 2: **SOLID SOLUTION STRENGHENING** impurity atoms, imposing additional lattice strain, may hinder dislocation movement
- 3: **STRAIN HARDENING** e.g. by *cold working* (i.e. material deformation at room temperature) increase dislocations density that leads to resistance of dislocation motion by other dislocations

1: Reduction of Grain Size

Grain boundaries are **barriers** to slip:

- Owing to *misalignment* of the slip planes in adjacent grains, a dislocation passing the grain boundary have to change its direction and thus lose its energy.
- A single grain may be favorably oriented for slip, but cannot deform until the adjacent grains (less favorable) are also capable to slip;
 - Low angle boundaries are less effective in blocking than high angle ones.



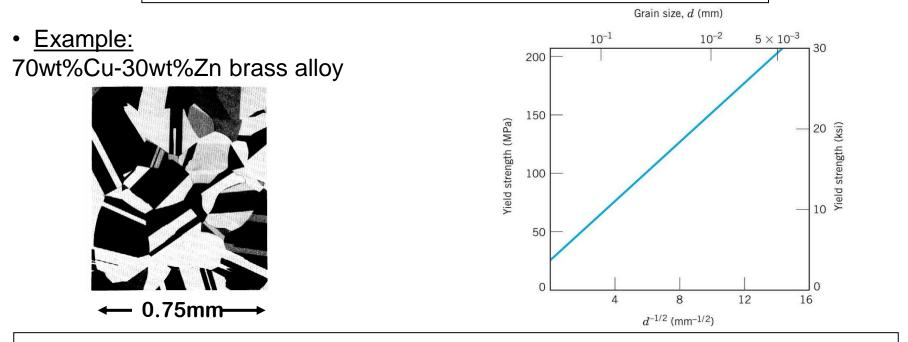
- Small grain size: higher structural disorder
- Smaller grain size: more barriers for slip
- More barrier for slip: higher material strength

Strengthening by Reduction of Grain Size

The *Hall-Petch equation* describes dependence of yield strength, σ_y , as a function of average grain diameter, d:

 $\sigma_y = \sigma_o + k_y d^{-0.5}$ The σ_o is the Peierls (frictional) stress and is the minimum stress needed to induce dislocation glide in a single crystal and k_y is the Hall–Petch slope.

• Valid for many materials but not for **nano-structures** !!



• Grain size can be changed for example by plastic deformation or heat-treatment

2: Solid Solution Strengthening (1)

•Alloys of a particular metal are usually stronger than the pure metal.

 Interstitial or substitutional impurities in a solution cause lattice strain. As a result, these impurities interact with dislocation strain fields and *hinder dislocation motion*.

•Impurities tend to diffuse and *segregate around the dislocation core* to find atomic sites more suited to their radii. This reduces the overall strain energy and "anchor" or "pin" the dislocation.

•The total lattice strain will increase if dislocation movement is initiated since the dislocation core moves to a region with larger local lattice strain (not compensated by impurity).

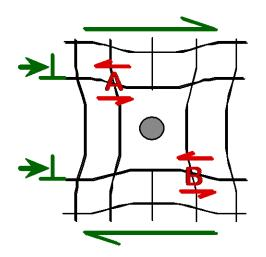
•Greater applied stress is required to initiate and continue plastic deformation than without the impurity.

•Requires diffusion of solute atoms and hence T dependent. At high T, interstitial atoms can catch up to dislocations and re-pin them.

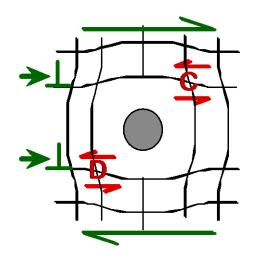
2: Solid Solution Strengthening (2)

 Interstitial or substitutional impurity atoms distort the lattice, generating additional stress that interacting with dislocation strain filed may produce a barrier to dislocation motion.

• Smaller substitutional impurity



Larger substitutional impurity

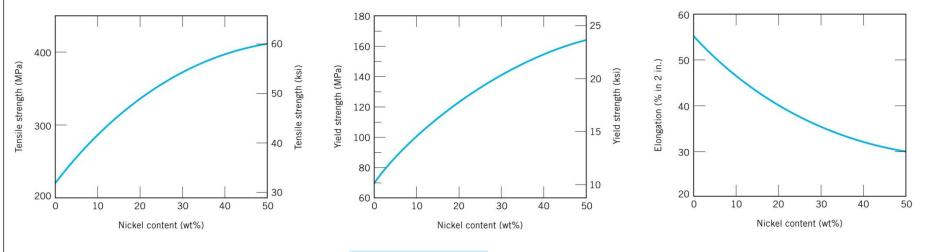


Impurity generates local shear at **A** and **B** that opposes dislocation motion to the right.

Impurity generates local shear at **C** and **D** that opposes dislocation motion to the right.

Example: Solid Solution Strengthening in Copper





• Empirical relation:

 $\sigma_y \sim C^{1/2}$

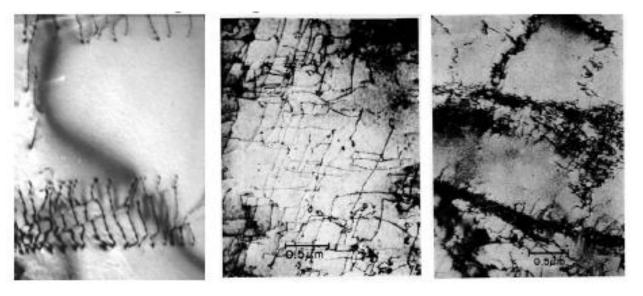
In general alloying increases strength and hardness

3: Strain Hardening

 Strain hardening or cold working is the phenomenon of increasing hardness and strength of the a ductile material as a result of plastic deformation at temperatures far below its melting point.

 Indeed, plastic deformation leads to the multiplication of dislocations, which strain fields start to interact more "closely", hindering the dislocations motion.

Dislocation tangles produced by plastic deformation in Iron



"Initial"

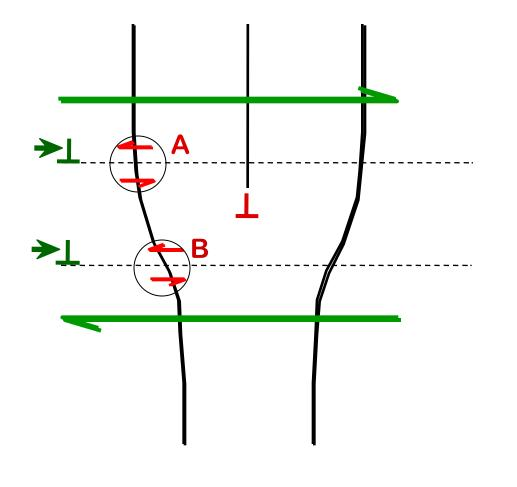
"Intermediate"

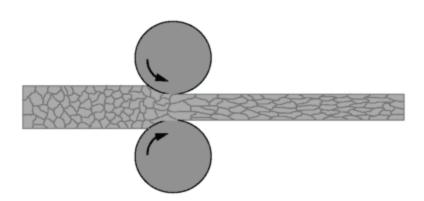
"Final"

Dislocation-Dislocation Trapping

- Dislocations generate stress.
- This traps other dislocations.

Red dislocation generates shear at points A and B that opposes motion of **green** dislocation from left to right

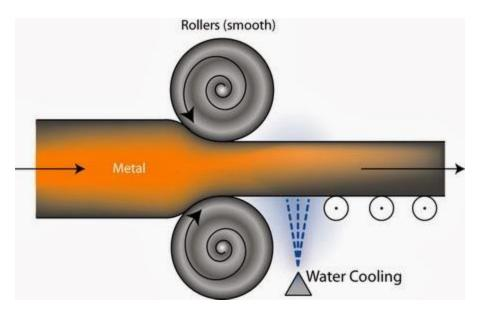


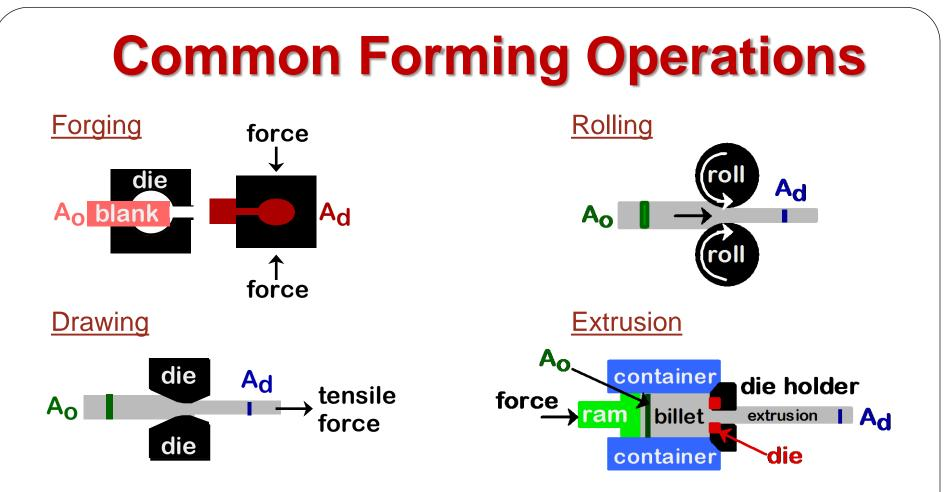


Cold work being rolled into copper alloy strip.

Cold Work







In all cases cold work (CW) results in changing of sample cross section (A). Thus percent of cold work can be defined as follows:

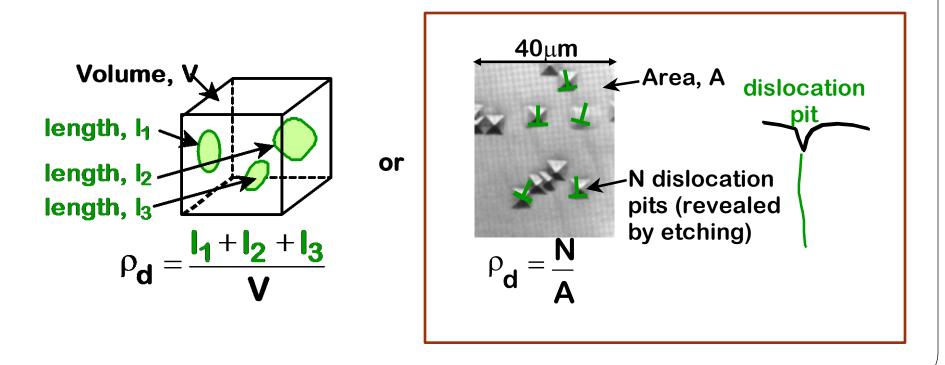
%CW =
$$\frac{A_o - A_d}{A_o} x100$$

Result of Cold Work

• Dislocation density, ρ_{d} , goes up:

- Carefully prepared sample: ρ_{d} ~ 10^{3} mm/mm^{3}
- Heavily deformed sample: $\rho_d \sim 10^{10} \text{ mm/mm}^3$

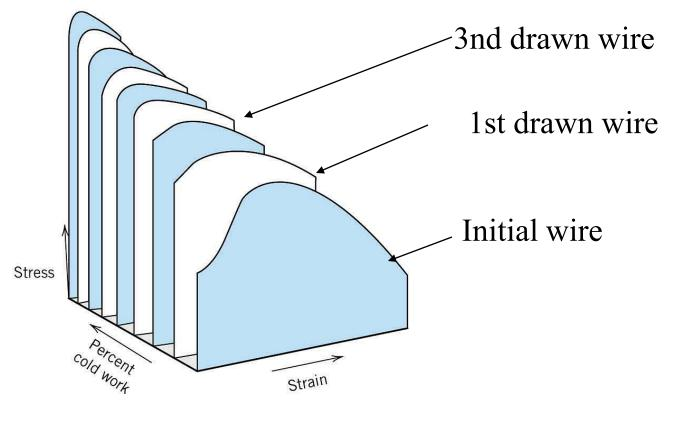
• Ways of measuring dislocation density:



Impact of Cold Work

Yield strength (σ_y) increases. Ductility (% EL or %AR) decreases.

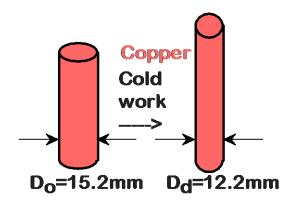
Example: the influence of cold work on the stress-strain behavior of low-carbon steel

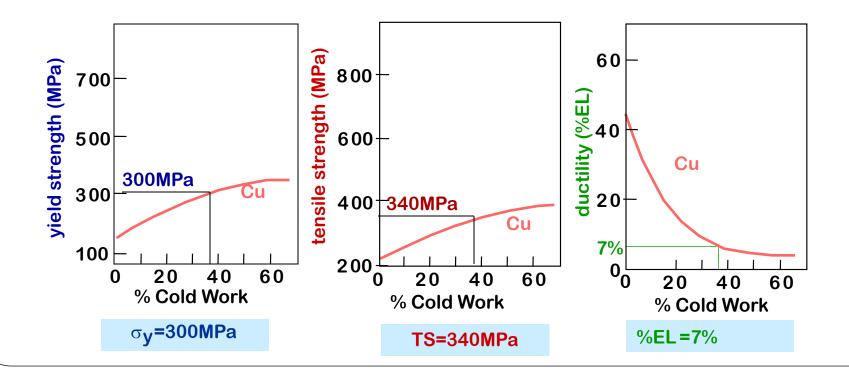


Cold Work Analysis

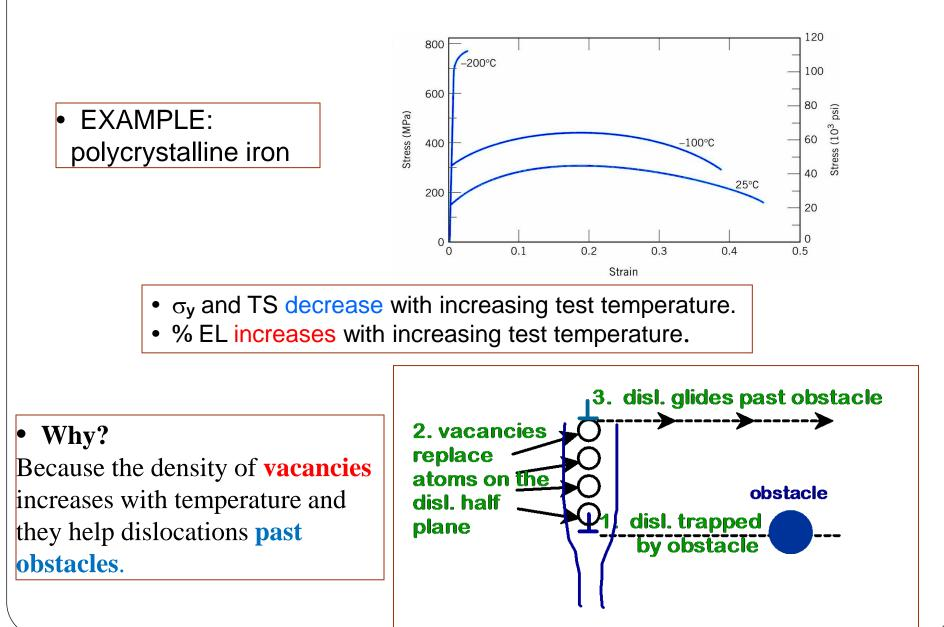
 What is the tensile strength & ductility after cold working?

%CW =
$$\frac{\pi r_0^2 - \pi r_d^2}{\pi r_0^2} \times 100 = \frac{35.6\%}{35.6\%}$$





S-S Behavior vs Temperature



Cold Work and Annealing

- Thus plastic deformation during cold work leads to the microstructural changes in crystal lattice, (e.g. dislocation density, grain size distribution, etc,) that lead to the changing of material properties (e.g. strength, hardness)
- <u>Question</u>: How can one restore these properties back to the precold-worked states?
- <u>Answer</u>: It can be done by special material heat treatment, i.e. **annealing**, which involves several processes:

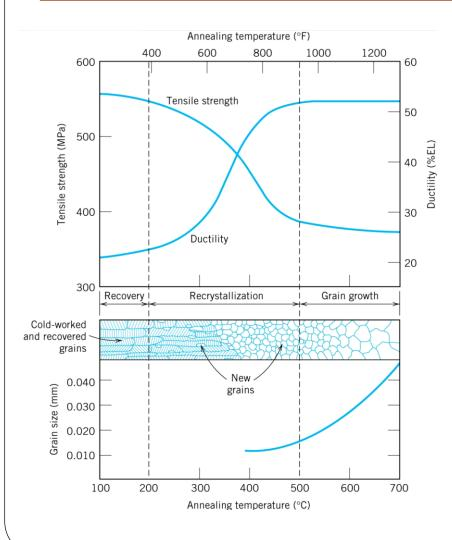
recovery, recrystallization and grain growth

Recovery, Recrystallization, Grain Growth

- **Plastic deformation** introduces massive changes into the crystal lattice, including **increased dislocation density** (single and polycrystalline materials) and **changed grain size** distributions (polycrystalline materials).
- This results in **stored strain energy** in the system (dislocation strain fields and grain distortions). When the applied external stress is removed most of the dislocation, grain distortion and associated **strain energy are retained**.
- Restoration to the state prior to cold-work can be accomplished by heat treatment and involves two processes: recovery and recrystallization, which may be followed by grain growth.

Effect of Heat-treatment after Cold Work

1 hour treatment at T_{anneal} decreases TS and increases % EL.
Effects of cold work are reversed!

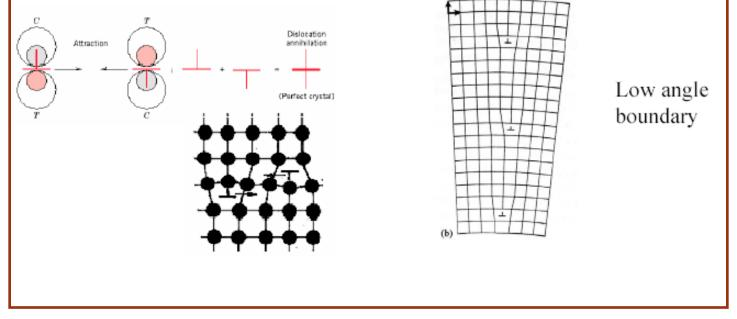


- Three annealing stages to be discussed:
 Recovery
 Recrystallization
 - Grain Growth

Recovery (1)

Heating \rightarrow increased diffusion \rightarrow enhanced dislocation motion \rightarrow decrease in dislocation density by annihilation, formation of lowenergy dislocation configurations \rightarrow relief of the internal strain energy

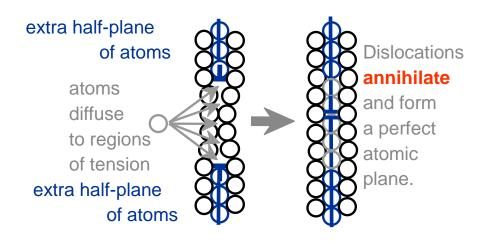
The enhanced atomic diffusion leads to "healing" of defects.
The defects can either be annihilated or form lower-energy defect structures (e.g. polygonization)



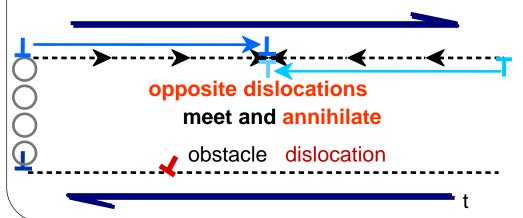
Recovery (2)

Different ways to reduce of dislocation density through annihilations

• Scenario 1



<u>Scenario 2</u>




- The **enhanced** atomic **diffusion** at higher temperatures leads to the "**healing**" of the **defects**
- One of healing mechanisms is defects **annihilation**
- Another is the formation of the lowerenergy structures (e.g. low-angle boundaries)
 - dislocation blocked and cannot move to the right
 - gray atoms left by vacancy diffusion allowing dislocation to "climb"
 - 3. "Climbed" dislocation can now move on new slip plane

Recrystallization

- After recovery is completed, the grains are still in high strain state.
- During the next annealing stage, i.e. recrystallization, formation of new grains occurs
- The driving force of the process is *difference* in *internal energy* between the strained and unstrained grains
- Recrystallization occurs through formation of *fine nuclei* and their growth by short-range *diffusion* mechanism until they completely consume the parent material
- Structure and properties of the final material depend on the *temperature time schedule* of the annealing process
- As a result the material mechanical properties that were changed during cold working can be tuned up or restored


Different Recrystallization Stages



Brass 33% CW

Nuclei formation: 3s 580 C

Partial replacement of CW grains: 4s 580 C Complete recrystal.: 8s 580 C

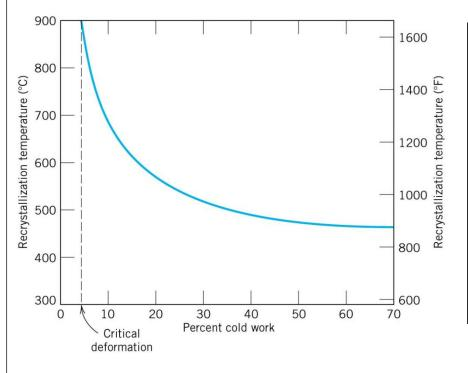


Grain growth: 10 min 700 C

Grain growth: 15 min 580 C

Recrystallization Temperature

- T_{recryst} is the temperature at which recrystallization is completed in 1 hour.
- Typically T_{recryst.} is between **1/3 and 1/2** of material melting point, T_m.

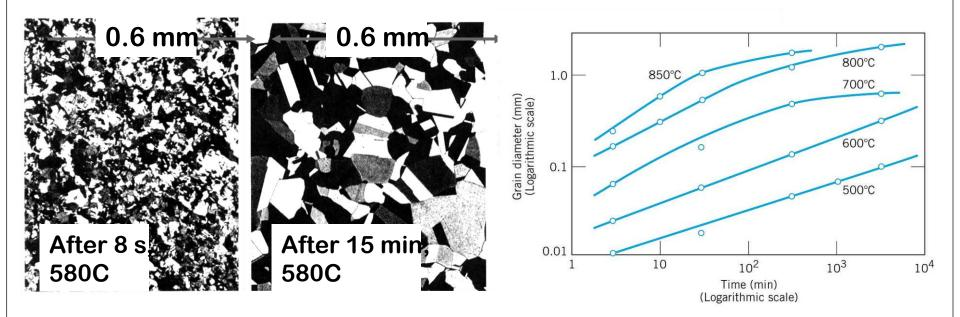


- Recrystallization temperature depends on **impurity** and **prior CW**:
- $T_{recryst.}$ is lower for pure metal than in alloys (can be as high as 0.7 T_m);

-below a critical limit of CW (2-20%) it is impossible to initiate recrystallization (not sufficient driving force).

Grain Growth

- At longer times, larger grains consume smaller ones.
- Why? Grain boundary area (and thus surface energy) is reduced.



Kinetics of Grain Growth (empirical relation):

$$d^n - d_o^n = Kt$$

where d – grain diameter and K – coefficient dependent on material and T



- Dislocations are observed primarily in metals and alloys.
- Strength is increased by making dislocation motion difficult.
- Specific means of increasing material strength include: decreasing grain size, solid solution strengthening, cold working, and precipitate strengthening.
- Heating (annealing) can reduce dislocation density and increase grain size, allowing tune up the material's properties