Chapter 5

Text Input

5.1 Problem

In the last two chapters we looked at language models, and in your first homework you are building language models for English and Chinese to enable the computer to guess the next work that the user will type. Now, what if we want the computer to actually correct typos? We can use a *hidden Markov model* (HMM) do to this. HMMs are useful for a lot of other things besides, but typo correction is a good simple example.

5.2 Hidden Markov Models

5.2.1 Definition

Instead of thinking directly about finding the most probable sequence of true characters, we think about how the sequence might have come to be. Let $\mathbf{w} = w_1 \cdots w_n$ be a sequence of observed characters and let $\mathbf{t} = t_1 \cdots t_n$ be a sequence of true characters that the user wanted to type. To distinguish between the two, we'll write observed characters in typewriter font and intended characters in sans-serif font.

$$\underset{\mathbf{t}}{\arg\max} P(\mathbf{t} \mid \mathbf{w}) = \underset{t}{\arg\max} P(\mathbf{t}, \mathbf{w})$$
(5.1)

$$P(\mathbf{t}, \mathbf{w}) = P(\mathbf{t})P(\mathbf{w} \mid \mathbf{t}).$$
(5.2)

The first term, P(t), can be described using a language model, for example, a bigram model:

$$P(\mathbf{t}) = p(t_1 | < \mathbf{s}) \times \left(\prod_{i=2}^n p(t_i | t_{i-1})\right) \times p(| t_n).$$
(5.3)

The second term is even easier:

$$P(\mathbf{w} \mid \mathbf{t}) = \prod_{i=1}^{n} p(w_i \mid t_i).$$
(5.4)

This is a hidden Markov model (HMM). If we're given labeled data, like

then the HMM is easy to train. But what we don't know how to do is *decode*: given **w**, what's the most probable **t**? It is *not* good enough to say that our best guess for t_i is

$$\hat{t}_i = \arg \max p(t \mid t_{i-1}) p(w_i \mid t) \qquad (\text{wrong}).$$

Why? Imagine that the user types thpe. At the time he/she presses h, it seems like a very plausible letter to follow t. But when he/she types pe, it becomes clear that there was a typo. We now go *back* and realize that h was meant to be y. So what we really want is

$$\hat{\mathbf{t}} = \arg\max_{\mathbf{t}} P(\mathbf{t} \mid \mathbf{w}) = \arg\max_{\mathbf{t}} P(\mathbf{t}) P(\mathbf{w} \mid \mathbf{t}).$$
(5.5)

Naively, this would seem to require searching over all possible **t**, of which there are exponentially many. But below, we'll see how to do this efficiently, not just for HMMs but for a much broader class of models.

5.2.2 Decoding

Suppose that our HMM has the parameters shown in Table 5.1. (In reality, of course, there would be many more.)

Now, given the observed characters thpe, we can construct a FSA that generates all possible sequences of true characters for this sentence. See Figure 5.1. There's a state called $q_{i,t}$ for every $0 \le i \le n$ and every *t*, and an edge from $q_{i,t}$ to $q_{i,t'}$ on symbol *t'* with weight $p(t' | t)p(w_i | t')$.

Note that this FSA is acyclic; a single run can never visit the same state twice, so it accepts strings of bounded length. Indeed, all the strings it accepts are exactly four symbols long. Given an acyclic FSA *M*, our goal is to find the highest-weight path through *M*. We can do this efficiently using the *Viterbi algorithm*, originally invented for decoding error-correcting codes.

The Viterbi algorithm is a classic example of dynamic programming. We need to visit the states of M in *topological order*, that is, so that all the transitions go from earlier states to later states in the ordering. For the example above, the states are all named $q_{i,\sigma}$; we visit them in order of increasing i. For each state q, we want to compute the weight of the best path from the start state to q. This is easy, because we've already computed the best path to all of the states that come before q. We also want to record which incoming transition is on that path. The algorithm goes like this:

```
viterbi[q_0] \leftarrow 1

viterbi[q] \leftarrow 0 for q \neq q_0

for each state q' in topological order do

for each incoming transition q \rightarrow q' with weight p do

if viterbi[q] \times p > viterbi[q'] then

viterbi[q'] \leftarrow viterbi[q] \times p

pointer[q'] \leftarrow q

end if

end for

end for
```

Then the maximum weight is viterbi $[q_f]$, where q_f is the final state.

Question 1. How do you use the pointers to reconstruct the best path?

CSE 40657/60657: Natural Language Processing

$p(t' \mid t)$								$p(w \mid t)$						
	t								t t					
t'	<s></s>	е	h	р	t	у		w	е	h	р	t	У	
е	0.2	0.2	0.5	0.2	0.1	0.4		е	1	0	0	0.5	0	
h	0.2	0.1	0	0.1	0.6	0		h	0	0.5	0	0	0.25	
р	0.1	0.1	0	0.2	0	0.1		р	0	0	1	0	0	
t	0.4	0.2	0.1	0.1	0.1	0.1		t	0	0	0	0.5	0.25	
у	0.1	0.1	0	0.2	0.1	0		у	0	0.5	0	0	0.5	
	0	0.3	0.4	0.2	0.1	0.4								

Table 5.1: Example parameters of an HMM.

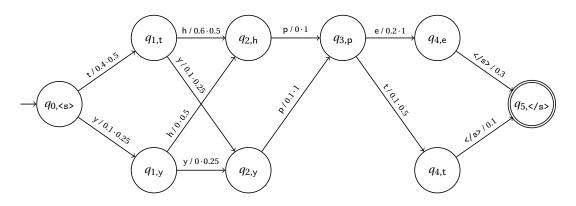


Figure 5.1: Weighted finite automaton for all possible true characters corresponding to the observed characters thpe.

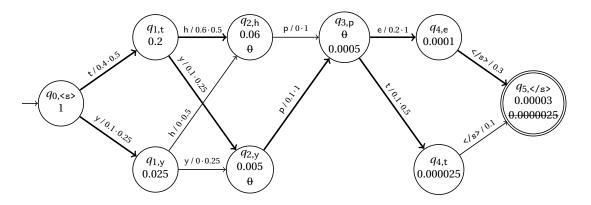


Figure 5.2: Example run of the Viterbi algorithm on the FSA of Figure 5.1. Probabilities are written inside states; probabilities that are not maximum are struck out. The incoming edge that gives the maximum probability is drawn with a thick rule.

CSE 40657/60657: Natural Language Processing

5.3 Hidden Markov Models (Unsupervised)

Above, we assumed that the model was given to us. If we had *parallel data*, that is, data consisting of pairs of strings where one string has typos and the other string is the corrected version, then it's easy to train the model (just count and divide). This kind of data is called *complete* because it consists of examples of exactly the same kind of object that our model is defined on.

What if we have *incomplete* data? For example, what if we only have a collection of strings with typos and a collection of strings without typos, but the two collections are not parallel? We can still train the language model as before, but it's no longer clear how to train the typo model. To do this, we need a fancier (and slower) training method. We'll first look at a more intuitive version, and then a better version that comes with a mathematical guarantee.

The basic idea behind both methods is a kind of bootstrapping: start with some model, not necessarily a great one. For example,

$$p(w \mid t) = \begin{cases} \frac{2}{|\Sigma_t|+1} & \text{if } t = w\\ \frac{1}{|\Sigma_t|+1} & \text{if } t \neq w \end{cases}$$

where Σ_t is the alphabet of true characters.

Now that we have a model, we can correct the typos in the typo part of the training data. This gives us a collection of parallel strings, that is, pairs of strings where one string has typos and the other string is its corrected version. The corrections might not be great, but at least we have parallel data.

Then, use the parallel data to re-train the model. This is easy (just count and divide). The question is, will this new model be better than the old one?

5.3.1 Hard Expectation-Maximization

"Hard" Expectation-Maximization is the "hard" version of the method we'll see in the next section. It's "hard" not because it's hard to implement but because when it corrects the typo part of the training data, it makes a hard decision; that is, it commits to one and only one correction for each string. We've seen already that we can do this efficiently using the Viterbi algorithm.

In pseudocode, hard EM works like this. Assume that we have a collection of N observed strings, $\mathbf{w}^{(1)}, \mathbf{w}^{(2)}, \dots \mathbf{w}^{(N)}$.

```
initialize the model

repeat

for each observed string: \mathbf{w}^{(i)} do \triangleright Viterbi E step

compute the best correction, \hat{\mathbf{t}} = \arg \max_{\mathbf{t}} P(\mathbf{t} | \mathbf{w}^{(i)})

for each position j do

c(\hat{\mathbf{t}}, \mathbf{w}_{j}^{(i)}) += 1

end for

end for

for all w, t do \triangleright M step

p(w | t) = \frac{c(t,w)}{\sum_{w'} c(t,w')}

end for

until converged
```

In practice, this method is easy to implement, and can work very well. Let's see what happens when we try this on some real data. The corrected part is 50,000 lines from an IRC channel for Ubuntu technical

CSE 40657/60657: Natural Language Processing

support. (Actually this data has some typos, but we pretend it doesn't.) The typo part is another 50,000 lines with typos artificially introduced.

Using the initial model, we get corrections like:

```
observed: bootcharr? i recall is habdy.
guess:
```

But some are slightly less bad, like:

```
observed: Hello :)
guess: I the t?
```

After a few iterations, these two lines have improved to:

```
observed: bootcharr? i recall is habdy.
guess: tootcharr? i recath is hathe.
and
```

observed: Hello :) guess: I tho e)

So it's learned to recover the fact that letters usually stay the same, but it still introduces more errors than it corrects.

5.3.2 Expectation-Maximization

Above, we saw that the initial model sometimes corrects strings to all carets (^) and sometimes to strings with lots of variations on the word the. What if all the strings were of the former type? The model would forget anything about any true character other than ^, and it would get stuck in this condition forever.

More generally, when the model looks at a typo string, it defines a whole distribution over possible corrections of the string. For example, the initial model likes ______ best, but it also knows that just leaving everything alone is better than random characters. When we take only the model's best guess, we throw away potentially useful information.

More formally, if we have an observed string **w**, the model defines a distribution over possible corrections:

$$P(\mathbf{t} \mid \mathbf{w}) = \frac{P(\mathbf{w} \mid \mathbf{t})P(\mathbf{t})}{P(\mathbf{w})}$$
$$= \frac{P(\mathbf{w} \mid \mathbf{t})P(\mathbf{t})}{\sum_{\mathbf{t}'} P(\mathbf{w} \mid \mathbf{t}')P(\mathbf{t}')}.$$
(5.6)

In hard EM, we just took the highest-probability **t** from this distribution and pretended that we saw that as training data. In true EM, we consider *every possible* **t** and pretend that we saw it $P(\mathbf{t} | \mathbf{w})$ times. The idea of a fractional count is intuitively somewhat strange, but mathematically not a problem: we estimate probabilities by counting and dividing, and that works just as well when the counts are fractional.

The rest of this section describes how to do this. As a preview, when we use true EM, our two examples from above become:

observed: bootcharr? i recall is habdy. guess: bootcharr, i recall is hably.

CSE 40657/60657: Natural Language Processing

and

```
observed: Hello :)
guess: Hello :)
```

Still not perfect, but better. A stronger language model would know that "hably" is not a word.

Slow version of EM

Here's some pseudocode, but it's inefficient and should not be implemented.

1:	initialize the model	
2:	repeat	
3:	for each observed string $\mathbf{w}^{(i)}$ do	⊳ E step
4:	for every possible correction t do	⊳ intractable!
5:	compute $P(\mathbf{t} \mathbf{w}^{(i)})$	
6:	for each position <i>j</i> do	
7:	$c(\mathbf{t}_j, \mathbf{w}_j^{(i)}) \mathrel{+}= P(\mathbf{t} \mid \mathbf{w}^{(i)})$	
8:	end for	
9:	end for	
10:	end for	
11:	,	⊳ M step
12:	$p(w \mid t) = \frac{c(t,w)}{\sum_{w'} c(t,w')}$	
13:	end for	
14:	until converged	

The loop at line 4 is over an exponential number of corrections **t**, which is not practical. Actualy, it's worse than that, because according to equation (5.6), to even compute a single $P(\mathbf{t} | \mathbf{w}^{(i)})$ requires that we divide by $P(\mathbf{w}^{(i)})$, and this requires a sum over all \mathbf{t}' .

Forward algorithm

Let's tackle this problem first: how do we compute $P(\mathbf{w})$ efficiently? Just as the Viterbi algorithm uses dynamic programming to maximize over all \mathbf{t}' efficiently, there's an efficient solution to sum over all \mathbf{t}' . It's a tiny modification to the Viterbi algorithm. We assume, as before, that we have a finite automaton that compactly represents all possible \mathbf{t} (e.g., Figure 5.1), and the weight of a path is the probability $P(\mathbf{t}, \mathbf{w})$.

```
forward[q_0] \leftarrow 1
forward[q] \leftarrow 0 for q \neq q_0
for each state q' in topological order do
for each incoming transition q \rightarrow q' with weight p do
forward[q'] += forward[q] × p
end for
end for
```

This is called the *forward algorithm*. The only difference is that wherever the Viterbi algorithm took a max of two weights, the forward algorithm adds them. Assuming that the automaton has a single final state q_f , we have forward[q_f] = $P(\mathbf{w})$, the total probability of all the paths in the automaton.

CSE 40657/60657: Natural Language Processing

Fast version of EM

Now let's return to our pseudocode for EM. How do we do the loop over **t** efficiently? We rewrite the pseudocode in terms of the finite automaton and reorder the loops so that, instead of looping over all positions of all **t**, we now loop over the transitions of this automaton:

1: initialize the model 2: repeat for each observed string $\mathbf{w}^{(i)}$ do 3: ⊳ E step form automaton that generates all possible t with weight $P(\mathbf{t}, \mathbf{w}^{(i)})$ 4: compute $P(\mathbf{w}^{(i)})$ \triangleright forward algorithm 5: **for** every transition $e = (q_{i,t} \rightarrow q_{i+1,t'})$ **do** 6: compute weight p of all paths using transition e 7: $c(t', w_{i+1}) \mathrel{+}= p/P(\mathbf{w}^{(i)})$ 8: \triangleright because *e* corrects w_{i+1} to t'end for 9: end for 10: 11: **for** all *w*, *t* **do** ▷ M step $p(w \mid t) = \frac{c(t,w)}{\sum_{w'} c(t,w')}$ 12: end for 13: 14: **until** converged

Line 7 computes the total weight of all paths that go through transition *e*. To compute this, we need an additional helper function.

Backward algorithm

The *backward* weights are the mirror image of the forward weights: the backward weight of state q, written backward[q], is the total weight of all paths from q to the final state q_f .

```
backward[q_f] \leftarrow 1
backward[q] \leftarrow 0 for q \neq q_f
for each state q in reverse topological order do
for each outgoing transition q \rightarrow q' with weight p do
backward[q] += p \times backward[q']
end for
end for
```

Note that forward[q_f] = backward[q_0]; both are equal to $P(\mathbf{w}^{(i)})$, the total weight of all paths. When implementing the forward and backward algorithms, it's helpful to check this.

One more thing...

Now given transition $e = (q \xrightarrow{p} r)$, we want to use these quantities to compute the total weight of all paths using transition *e*. The total weight of all paths going into *q* is forward[*q*], and the weight of *e* itself is *p*, and the total weight of all paths going out of *r* is backward[*r*], so by multiplying all three of these together, we get the total weight of all paths going through *e*. See Figure 5.3.

So, we can implement line 7 above as

$$c(t', w_{i+1}) += \frac{\text{forward}[q] \times p \times \text{backward}[r]}{\text{forward}[q_f]}. \qquad e = (q \xrightarrow{p} r) \tag{5.7}$$

CSE 40657/60657: Natural Language Processing

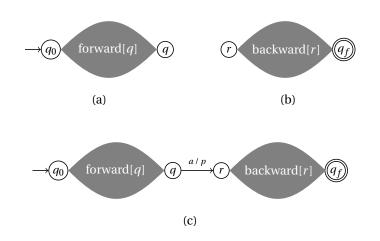


Figure 5.3: (a) The forward probability $\alpha[q]$ is the total weight of all paths from the start state to q. (b) The backward probability $\beta[q]$ is the total weight of all paths from to q to the final state. (c) The total weight of all paths going through an edge $q \rightarrow r$ with weight p is forward $[q] \times p \times backward[r]$.

That completes the algorithm.

The remarkable thing about EM is that each iteration is guaranteed to improve the model, in the following sense. We measure how well the model fits the training data by the log-likelihood,

$$L = \sum_{i} \log P(\mathbf{w}^{(i)}).$$

In other words, a model is better if it assigns more probability to the strings we observed (and less probability to the strings we didn't observe). Each iteration of EM is guaranteed either to increase *L*, or else the model was already at a *local* maximum of *L*. Unfortunately, there's no guarantee that we will find a global maximum of *L*, so in practice we sometimes run EM multiple times from different random initial points.

5.4 Finite-State Transducers

HMMs are used for a huge number of problems, not just in NLP and speech but also in computational biology and other fields. But they can get tricky to think about if the dependencies we want to model get complicated. For example, what if we want to use a trigram language model instead of a bigram language model? It can definitely be done with an HMM, but it might not be obvious how. If we want a text input method to be able to correct inserted or deleted characters, we really need something more flexible than an HMM.

In the last chapter, we saw how weighted finite-state automata provide a flexible way to define probability models over strings. But here, we need to do more than just assign probabilities to strings; we need to be able to transform them into other strings. To do that, we need *finite-state transducers*.

CSE 40657/60657: Natural Language Processing

5.4.1 Definition

A finite-state transducer is like a finite-state automaton, but has both an input alphabet Σ and an output alphabet Σ' . The transitions look like this:

$$(q) \xrightarrow{a:a' / p} (r)$$

where $a \in \Sigma$, $a' \in \Sigma'$, and p is the weight. For now, we don't allow either a or a' to be ϵ .

Whereas a FSA defines a set of strings, a FST defines a relation on strings (that is, a set of pairs of strings). A string pair $\langle w, w' \rangle$ belongs to this relation if there is a sequence of states q_0, \ldots, q_n such that

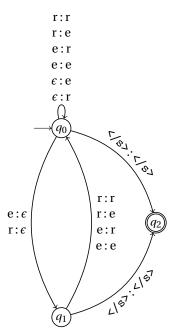
for all *i*, there is a transition $q_{i-1} \xrightarrow{w_i:w'_i} q_i$.

For now, the FSTs we're considering are deterministic in the sense that given an input/output string pair, there's at most one way for the FST to accept it. But given just an input string, there can be more than one output string that the FST can generate.

A *weighted FST* adds a weight to each transition. The weight of an accepting path through a FST is the product of the weights of the transitions along the path.

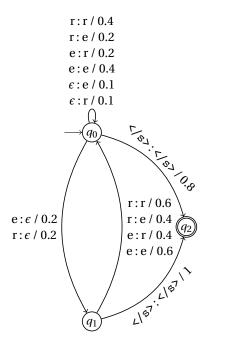
A *probabilistic FST* further has the property that for each state q and input symbol a, the weights of all of the transitions leaving q with input symbol a or ϵ sum to one. Then the weights of all the accepting paths *for a given input string* sum to one. That is, the WFST defines a conditional probability distribution P(w' | w).

So a probabilistic FST is a way to define $P(\mathbf{w} | \mathbf{t})$. Let's consider a more sophisticated typo model that allows insertions and deletions. For simplicity, we'll restrict the alphabet to just the letters e and r. The typo model now looks like this:



Note that this allows at most one deletion at each position. The reason for this will be explained below. Here's the same FST again, but with probabilities shown. Notice which transition weights sum to one.

CSE 40657/60657: Natural Language Processing

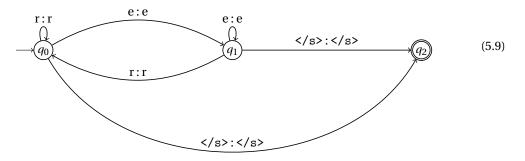


For example, for state q_0 and symbol e, we have

$$\begin{array}{c} q_0 \stackrel{\text{err}}{\longrightarrow} q_0 & 0.2 \\ q_0 \stackrel{\text{e:e}}{\longrightarrow} q_0 & 0.4 \\ q_0 \stackrel{\text{e:e}}{\longrightarrow} q_0 & 0.1 \\ q_0 \stackrel{\text{e:r}}{\longrightarrow} q_0 & 0.1 \\ q_0 \stackrel{\text{e:r}}{\longrightarrow} q_1 & 0.2 \end{array}$$

5.4.2 Composition

We have a probabilistic FSA, call it M_1 , that generates sequences of true characters (a bigram model):



CSE 40657/60657: Natural Language Processing

Version of September 26, 2017

(5.8)

And we have a probabilistic FST, call it M_2 , that models how the user might make typographical errors, shown above (5.8). Now, we'd like to combine them into a single machine that models both at the same time.

We're going to do this using FST *composition*. First, change M_1 into a FST that just copies its input to its output. We do this by replacing every transition

$$q \xrightarrow{a/p} r$$

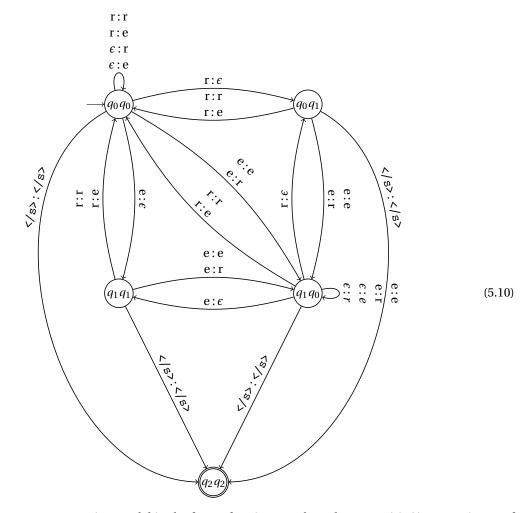
with

$$q \xrightarrow{a:a/p} b$$

Then, we want to feed its output to the input of M_2 . In general, we want to take any two FSTs M_1 and M_2 and make a new FST M that is equivalent to feeding the output of M_1 to the input of M_2 – this is the composition of M_1 and M_2 . More formally, we want a FST M that accepts the relation { $\langle u, w \rangle | \exists v \text{ s.t. } \langle u, v \rangle \in L(M_1), \langle v, w \rangle \in L(M_2)$ }.


If you are familiar with intersection of FSAs, this construction is quite similar. The states of *M* are pairs of states from M_1 and M_2 . For brevity, we write state $\langle q_1, q_2 \rangle$ as q_1q_2 . The start state is s_1s_2 , and the final states are $F_1 \times F_2$. Then, for each transition $q_1 \xrightarrow{a:b} r_1$ in M_1 and $q_2 \xrightarrow{b:c} r_2$ in M_2 , make a new transition $q_1q_2 \xrightarrow{a:c} r_1r_2$. If the two old transitions have weights, the new transition gets the product of their weights.

If we create duplicate transitions, you can either merge them while summing their weights, or sometimes it's more convenient to just leave them as duplicates.



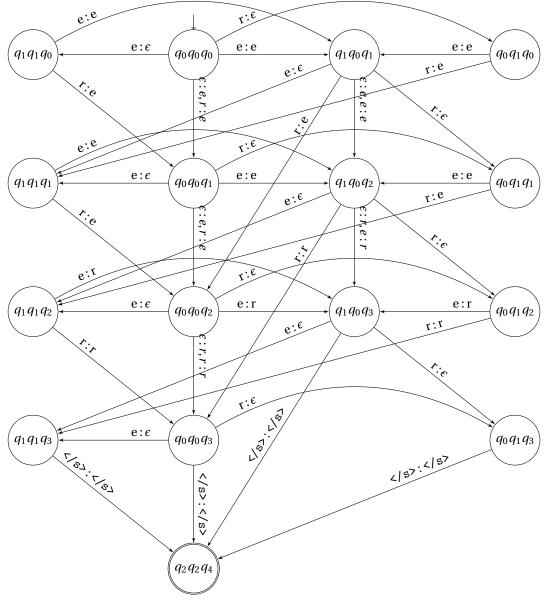
For example, the composition of our bigram language model and typo model is:

This is our typo-correction model in the form of a FST. Now, how do we use it? Given a string w of observed characters, construct an FST M_w that accepts only the string w as input and outputs the same string.



Now, if we compose M_w with the model, we get a new FST that accepts as input all and only the possible true character sequences w, and outputs only the string w. That FST looks like this:

CSE 40657/60657: Natural Language Processing



(5.12)

Finally, if we ignore the output labels (the observed characters) and look at the input labels (the true characters), we have an automaton that generates all possible things that the user originally typed. We have omitted weights for clarity, but the weight of each path would be the probability $p(\mathbf{w} | \mathbf{t})$. By running the Viterbi algorithm on this FSA, we find the best sequence of true characters.

CSE 40657/60657: Natural Language Processing

Bibliography

Mohri, Mehryar, Fernando Pereira, and Michael Riley (2002). "Weighted finite-state transducers in speech recognition". In: *Computer Speech and Language* 16, pp. 69–88.