# Global Structure of Curves from Generalized Unitarity Cut of Three-loop Diagrams

# Jonathan D. Hauenstein,<sup>c</sup> Rijun Huang,<sup>a</sup> Dhagash Mehta,<sup>c</sup> Yang Zhang<sup>b</sup>

 $E ext{-}mail:$  hauenstein@nd.edu, huang@nbi.dk, dbmehta@nd.edu, zhang@nbi.dk

ABSTRACT: Global structure of algebraic curves defined by generalized unitarity cut of four-dimensional three-loop diagrams with eleven propagators is studied in this paper. The global structure is topological invariant, and characterized by geometric genus of algebraic curve. We use Riemann-Hurwitz formula to compute the geometric genus of algebraic curves, with the help of convex hull polytope method and numeric algebraic geometry techniques. Some interesting properties of genus for arbitrary loop orders are also explored. Information of genus can serves as an initial step for integral or integrand reduction of three-loop amplitudes through algebraic geometry approach.

Keywords: Algebraic Geometry, Loop Amplitude, Unitarity Cut

<sup>&</sup>lt;sup>a</sup>Institut de Physique Théorique, CEA-Saclay, F-91191 Gif-sur-Yvette cedex, France

<sup>&</sup>lt;sup>b</sup>Niels Bohr International Academy and Discovery Center, The Niels Bohr Institute, University of Copenhagen, Blegdamsvej 17, DK-2100 Copenhagen Ø, Denmark

<sup>&</sup>lt;sup>c</sup>Department of Applied and Computational Mathematics and Statistics, University of Notre Dame, Notre Dame, IN 46556, USA

Co	ontents						
1	1 Introduction						
2	Preliminary	4					
	2.1 The Riemann-Hurwitz formula and geometric genus	4					
	2.2 An algorithm for computing the geometric genus	5					
	2.3 Curves of three-loop diagrams	7					
3	Counting the ramified points of two-loop diagrams	9					
4	Counting the ramified points of three-loop diagrams	11					
	4.1 Ladder type diagrams	12					
	4.2 Mercedes-logo type diagrams	15					
	4.3 The derivation of formula	17					
5	More diagrams	23					
	5.1 The other three-loop diagrams	23					
	5.2 The white-house diagram	25					
6	Conclusion	25					
$\mathbf{A}$	Solving polynomial equations as convex polytope	28					

## 1 Introduction

Algebraic geometry has been introduced to the multi-loop amplitude computation recent years, in demand of the Next-to-Leading-Order or Next-Next-to-Leading-order precision correction for collider experiments. Many attempts have been taken towards the purpose of implementing a systematic and automatic algorithm for two-loop and three-loop amplitude computation, in the language of complex algebraic geometry.

The basic idea of this approach is to generalize traditional concepts, such as integral reduction [1–5] and unitarity cut [6–9], from one-loop to multi-loop amplitude. It is well-known that unitarity can be applied to compute one-loop amplitude from tree amplitude [10–12], while it is possible now to compute the tree amplitude very efficiently by Britto-Cachazo-Feng-Witten recursion relation [13, 14]. Moreover, one-loop integral can be algebraically reduced to a linear combination of scalar integral basis. The integral basis is a set of a finite number of integrals. For one-loop amplitudes, it only contains scalar box, triangle, bubble integrals in four-dimension, additional scalar pentagon integral in *D*-dimension, and tadpole integral for massive internal momenta. Scalar integral is an integral whose numerator of integrand is one. All one-loop integrals with a tensor structure in the

numerator can be reduced by, for example Passarino-Veltman reduction [2, 3], to scalar integral basis. Starting from a general integral of Feynman diagram, we can perform the reduction procedure and keep track of all kinematic factors in each step. Then the coefficients of integral basis can be obtained as a consequence of reduction procedure. However, there is a simpler way of computing the coefficients from tree amplitudes, by matching the discontinuity of integrals under unitarity cut [15–17] or generalized unitarity cut [18, 19]. Assuming that the integral basis is already known, which is indeed the case for one-loop amplitudes, we can formally expand an one-loop integral as linear combination of integral basis with unknown coefficients. The box, triangle, bubble integrals under unitarity cut apparently have different signatures, which can be used to identify the kinematic factors of signatures as coefficients of integral basis correspondingly. In the integrand level, the coefficients can also be extracted by reduction methods algebraically [20], with the help of quadruple, triple and double unitarity cuts. It is well-suited for numerical implementation [21–26].

The difficulty of generalizing one-loop algorithm to multi-loop amplitude is obvious. First of all, the integral basis is generally unknown. What is know is that the integral basis contains not only scalar integrals, but also tensor structure of loop momentum in the numerator. Even for some simple diagrams such as four-point two-loop double-box diagram where the integral basis is already known [27], unitarity cut is not directly applicable to determine the coefficients of integral basis. The algebraic geometry technique is introduced to overcome these difficulties, and provides a new interpretation of unitarity cut for multi-loop amplitude. It is applied both to integrand reduction and integral reduction.

For multi-loop amplitude computation in the language of algebraic geometry, the concept of maximal unitarity cut is replaced by the simultaneous solution of on-shell equations of propagators, instead of delta function constraints. The on-shell equations define an ideal, and the simultaneous solution defines the variety of ideal. In the integrand level [28, 29], the Gröbner basis of the ideal is used for divisors, and polynomial division over these divisors provides a finite set of algebraically independent monomials, which defines the integrand basis of a given diagram, in principle, to any loops. The primary decomposition method is applied to study the irreducible components of the ideal and the variety, which is useful for determining coefficients of integrand basis through branch-by-branch polynomial fitting method. These algebraic geometry methods have already been applied to study the integrand basis and structure of varieties of all four-dimensional two-loop diagrams, and to explicitly compute some two-loop amplitudes and three-loop amplitudes [30–38].

In the integral level, the Integration-by-Parts(IBP) method [39–42] is a traditional way of determining the integral basis from the integrand basis. Recently, an attempt of determining integral basis by unitarity method and spinor integration technique is also presented [43]. Determining the integral basis of multi-loop amplitude is a non-trivial problem, and one of the bottlenecks is the computation time consuming even with computer. Thus it deserves more studies both in theoretical [44, 45] and computational levels. Once the integral basis is determined for a given diagram, the algebraic geometry method can be applied to compute their expansion coefficients [46]. Again, this is realized by considering a simple fact that integration of a delta function  $\int dz \, \delta(z)$  in  $\mathbb{R}$  is equivalent to a contour integration

 $\oint \frac{dz}{z}$  in  $\mathbb{C}$  by Cauchy's integral theorem. The latter is in fact the computation of residues at poles surrounded by chosen contours. In order for it to be applied to multi-loop amplitude computation, it should be generalized to multivariate analytic functions, which leads to the computation of multivariate residue at global poles. The global poles are determined by the simultaneous solution of on-shell equations of propagators, which requires the study of ideal and variety of on-shell equations. The coefficients of integral basis are computed as a linear combination of contour integration at some chosen global poles determined by the global structure of variety. This method has already been applied extensively to four-dimensional two-loop double-box amplitude and crossed-box amplitude, and to the study of three-loop integrals and also integrals with doubled propagators [47–54].

In both multi-loop integral reduction and integrand reduction through algebraic geometry approach, we can see that the equivalent description of maximal unitarity cut, i.e., the simultaneous solution (variety) of on-shell equations of propagators (ideal), plays fundamental role. Although in principle the algebraic geometry method can be applied to any loops, the explicit application is still limited to a few two-loop and three-loop diagrams, due to the complicity of computation. Thus before a wider application to other two-loop and three-loop diagrams, it would be better as an initial step to study the global structure of varieties for all two-loop and three-loop diagrams.

A four-dimensional L-loop amplitude has 4L degrees of freedom, and it defines an integral in  $\mathbb{C}^{4L}$  complex plane in the algebraic geometry framework. By Hilbert's Null-stellensatz, the number of propagators can be reduced to  $n \leq 4L$ . The polynomials of n propagators for a given diagram define an ideal  $I = \langle f_1, f_2, \ldots, f_n \rangle$  in polynomial ring  $\mathbb{C}[x_1, \ldots, x_{4L}]$ . If n = 4L, the ideal is zero-dimension, and the variety of ideal is a finite set of point solutions in  $\mathbb{C}^{4L}$ , which is trivial. If n = 4L - 1, the ideal is one-dimension, and the variety of ideal is an algebraic curve. This curve may be reducible, and could be primary decomposed to several irreducible curves. However, the algebraic curve can be universally characterized by geometric genus, which is a topological invariance. For a specific diagram with 4L-1 propagators, the global structure of variety is described by a k-fold torus and its degenerate pictures, if the algebraic curve defined by the variety is genus k. If n < 4L - 1, we get a higher dimensional ideal, and the variety of ideal is (hyper)-surface, which is more complicated to study.

In [55], arithmetic genus and singular points of an algebraic curve are introduced to study the geometric genus of curves defined by one-loop, two-loop and some of three-loop diagrams. In this paper, we generalize the study of global structure to all four-dimensional three-loop diagrams with eleven propagators. Riemann-Hurwitz formula is applied to the study of genus, and an algorithm based on numeric algebraic geometry method [56] is implemented to compute necessary terms in Riemann-Hurwitz formula. With this algorithm it is also possible to study the global structure of curves defined by four-loop diagrams efficiently. For some three-loop diagrams, a recursive formula derived from Riemann-Hurwitz formula is presented to study the genus of three-loop diagrams recursively from genus of two-loop diagrams, where lattice convex polytope method is adopted. As of theoretical interests, some interesting phenomena about genus of any loops are explored. We hope that these results could be useful for the integral and integrand

reduction of three-loop amplitudes by algebraic geometry method in the near future.

This paper is organized as follows. In section 2, we introduce the Riemann-Hurwitz formula for the computation of geometric genus. An algorithm based on the numeric algebraic geometry techniques is also introduced for numerically computing the genus of any algebraic curve. In section 3, we re-study the global structure of curves of two-loop diagrams by Riemann-Hurwitz formula, and in section 4, we generalize the analysis to curves of certain three-loop diagrams whose sub-two-loop diagram is double-box or crossed-box. A recursive formula derived from Riemann-Hurwitz formula is presented for recursively computing genus of curve defined by three-loop diagrams from genus of curve defined by two-loop diagrams. A proof of the recursive formula is provided based on the convex polytope techniques. In section 5, genus of curves defined by remaining three-loop diagrams is analyzed by the algorithm. Genus of curve defined by an infinite series of white-house diagrams to any loops is also studied, as an example of recursive formula for higher loop diagrams. In section 6, we summarize and comment the results that were distributed in many sections, and discuss the generalization to future work.

## 2 Preliminary

### 2.1 The Riemann-Hurwitz formula and geometric genus

The Riemann-Hurwitz formula describes the relation of Euler characteristics between two surfaces when one is a ramified covering of the other. It is often applied in the theory of Riemann surfaces and algebraic curves, to find the genus of a complicated Riemann surface that maps to a simpler surface (for more mathematical details, definition of geometric genus, properties of algebraic curve and other relevant definitions see books, for example, [57, 58]).

The Euler characteristics  $\chi$  is topological invariant. For an orientable surface, it is given by  $\chi = 2 - 2g$ , where g is the genus. A covering map is a continuous function f from a topological space S' to another topological space S

$$f: S' \mapsto S$$

such that each point in S has an open neighborhood evenly covered by f. In the case of unramified covering map f which is surjective and of degree  $\deg[f]$ , we have formula

$$\chi_{S'} = \deg[f] \cdot \chi_S \ . \tag{2.1}$$

The ramification, roughly speaking, is the case when sheets coming together. The covering map f is said to be ramified at point P in S' if there exist analytic coordinates near P and f(P) such that f takes the form  $f(z) = z^n$ , n > 1. The number n is the ramification index  $e_P$  at point P. The ramification of covering map at some points will introduce correction to the above formula as

$$\chi_{S'} = \deg[f] \cdot \chi_S - \sum_{P \in S'} (e_P - 1) ,$$
(2.2)

known as the Riemann-Hurwitz formula. Applying this formula to the case of algebraic curves, for a curve  $\mathcal{C}'$  of genus  $g_{\mathcal{C}'}$  and another curve  $\mathcal{C}$  of genus  $g_{\mathcal{C}}$ , there is a (ramified) covering map

$$f: \mathcal{C}' \mapsto \mathcal{C}$$
,

and the genus of two curves are related by

$$2g_{\mathcal{C}'} - 2 = \deg[f](2g_{\mathcal{C}} - 2) + \sum_{P \in \mathcal{C}'} (e_P - 1) . \qquad (2.3)$$

Note that the ramification can also happen at the point at infinity. Knowing the degree of covering map, the genus of curve C and the ramification points, it is possible to compute the genus of curve C'.

A special version of (2.3) is that the covering map f maps a curve  $\mathcal{C}$  to a curve of genus zero. In this case,  $\deg[f] = \deg[\mathcal{C}]$ , and the Riemann-Hurwitz formula (2.3) is rewritten as

$$g_{\mathcal{C}} = -\operatorname{deg}[\mathcal{C}] + 1 + \frac{1}{2} \left( \rho_{\infty} + \sum_{P \in \mathcal{C}} \rho_{P} \right) , \qquad (2.4)$$

where  $\rho_P = e_P - 1$ .

We can either use formula (2.3) or formula (2.4) for the genus analysis. For an algebraic system of curve  $\mathcal{C}'$  defined by many polynomial equations, sometimes a subset of polynomial equations contains fewer variables, and also defines a curve  $\mathcal{C}$  whose genus is known and non-zero. In this case we can compute the degree of covering map  $f: \mathcal{C}' \mapsto \mathcal{C}$  and the ramification points. The computation is relatively simpler than the case of mapping to a curve of genus zero, especially for some curves defined by the maximal unitarity cut of multi-loop diagrams, where analytic study is possible. However, it is always possible to compute the genus of any algebraic system of curves by formula (2.4), although the computation would become very complicated. In the next subsection, we will describe an algorithm for computing the geometric genus by formula (2.4), based on numeric algebraic geometric techniques.

#### 2.2 An algorithm for computing the geometric genus

The algorithm for numerically computing the geometric genus of a curve presented in [59] (see also [60, § 2.6] and [61, § 15.1,§ 16.5.2]) follows from the Riemann-Hurwitz formula using numerical algebraic geometric techniques to compute the necessary items in the formula. The following provides a short description of the techniques needed to describe this algorithm, namely witness sets, computing a superset of the branchpoints, and monodromy, with the books [61, 62] providing more details.

The input for the algorithm of [59] to compute the geometric genus of an irreducible curve  $\mathcal{C} \subset \mathbb{C}^n$  is a witness set for  $\mathcal{C}$ . Let f be a system of polynomials in n variables such that  $\mathcal{C}$  is an irreducible component of the set  $\mathcal{V}(f) = \{x \mid f(x) = 0\}$ . A witness set for  $\mathcal{C}$  is the triple  $\{f, \ell, W\}$  where  $\ell$  is a general linear polynomial and  $W = \mathcal{C} \cap \mathcal{V}(\ell)$ . The set W is called a witness point set for  $\mathcal{C}$  with  $\deg[\mathcal{C}] = |W|$ . The concept of witness sets was described in particle and string theory frameworks in [56, 63, 64].

By, for example, isosingular deflation [65], we can assume that C has multiplicity 1 with respect to f.

Given a system f, we are interested in computing a witness set for each curve  $\mathcal{C}$  that is an irreducible component  $\mathcal{V}(f)$ . To accomplish this, we first select a general linear polynomial  $\ell$  and compute the set of isolated points  $\mathcal{W}$  in  $\mathcal{V}(f,\ell)$ , which is the union of the witness points sets  $W_{\mathcal{C}}$  for each such curve. For example, one could use regeneration [66, 67] and the local dimension test [68] to yield such a set.

The set W is partitioned into the various  $W_{\mathcal{C}}$ , for example, using many random monodromy loops with the decomposition confirmed using the trace test [69]. Since performing a monodromy loop is a key aspect of computing the geometric genus, we will summarize the computation here for curves. Let  $\mathcal{H}$  define a loop of general hyperplanes in  $\mathbb{C}^n$  with  $\mathcal{H}(0) = \mathcal{H}(1) = \mathcal{V}(\ell)$ . Thus,  $\mathcal{V}(f) \cap \mathcal{H}(t)$  defines a collection of smooth paths z(t) with  $z(0), z(1) \in \mathcal{W}$ . Since the points z(0) and z(1) must lie on the same irreducible component, this monodromy loop provides information about how to partition  $\mathcal{W}$  when  $z(0) \neq z(1)$ .

Suppose that  $\{f,\ell,W\}$  is a witness set for an irreducible curve  $\mathcal{C}$ . Let  $\pi:\mathbb{C}^n\to\mathbb{C}$  be a general linear projection defined by  $\pi(x)=\alpha\cdot x$  for  $\alpha\in\mathbb{C}^n$ . As shown in [59], a finite superset of the branchpoints of  $\mathcal{C}$  with respect to  $\pi$  is sufficient since the contribution in the Riemann-Hurwitz formula from points which are not branchpoints is zero. In particular, such a superset is the finite set of points  $B_{\mathcal{C}}\subset\mathcal{C}$  such that

$$\begin{bmatrix} Jf(x) \\ \alpha \end{bmatrix}$$

is rank deficient. The set  $B_{\mathcal{C}}$  can be computed from a witness set for  $\mathcal{C}$  using regeneration extension [70] with [71].

For each distinct number in  $\pi(B_{\mathcal{C}}) = \{\pi(b) \mid b \in B_{\mathcal{C}}\}$ , we need to compute the contribution  $\rho_{\pi(b)}$  for each  $\pi(b)$  in the Riemann-Hurwitz formula. A monodromy loop surrounding  $\pi(b)$  that does not include any other point in  $\pi(B_{\mathcal{C}}) \setminus \pi(b)$  yields a decomposition of the  $\deg[\mathcal{C}]$  points into  $\gamma_{\pi(b)}$  sets with  $\rho_{\pi(b)} = \deg[\mathcal{C}] - \gamma_{\pi(b)}$ . One also needs to perform a monodromy loop which surrounds every point in  $\pi(B)$  to compute the contribution  $\rho_{\infty}$  at  $\infty$ . Thus, the geometric genus of  $\mathcal{C}$  is

$$g_{\mathcal{C}} = -\operatorname{deg}[\mathcal{C}] + 1 + \frac{1}{2} \left( \rho_{\infty} + \sum_{\pi(b) \in \pi(B_{\mathcal{C}})} \rho_{\pi(b)} \right).$$

**Remark 1** If one performs the algorithm described above for an input witness set  $\{f, \ell, W\}$  of a curve C which is not irreducible, then the output is

$$g_{\mathcal{C}_1} + \dots + g_{\mathcal{C}_k} - k + 1$$

where  $C_1, \ldots, C_k$  are the irreducible components of C. This value could be negative.

 $<sup>^{1}\</sup>mathrm{We}$  thank Andrew Sommese for communicating this remark to us.

#### 2.3 Curves of three-loop diagrams

In this subsection, we classify all the three-loop diagrams whose maximal unitarity cut defines an algebraic system of non-trivial curve. Naively, there are a large number of three-loop diagrams in four-dimension, with the total number of propagators up to twelve. Diagrams with more than twelve propagators are over-determined, i.e., the number of propagators  $n_{\ell_1\ell_2\ell_3}$  is larger than the independent parametrization variables of loop momenta. So they can be reduced to diagrams with twelve propagators or lower. Similarly, the number of propagators containing only two of the loop momenta  $n_{\ell_1\ell_2}$ ,  $n_{\ell_2\ell_3}$  or  $n_{\ell_1\ell_3}$  should be smaller than eight, and the number of propagators containing only one loop momentum  $n_{\ell_1}$ ,  $n_{\ell_2}$  or  $n_{\ell_3}$  should be smaller than four. If there are no shared propagators between any two loops, i.e., different loops only be connected at vertices, then the integral of three-loop diagrams can be rewritten as product of a one-loop integral and a two-loop integral, or product of three one-loop integrals. So the topology defined by these diagrams is the same as the one defined by two-loop diagrams or one-loop diagrams. We are only interested in the non-trivial three-loop diagrams with loops being connected by shared propagators.

Basically, there are two types of non-trivial three-loop diagrams as shown in Figure (1). Type I diagram is the ladder type diagram, where loops  $(\ell_1, \ell_2)$ ,  $(\ell_2, \ell_3)$  have shared propagators, while  $(\ell_1, \ell_3)$  do not have shared propagators. Type II diagram is the Mercedes-logo type diagram, where any two loops have shared propagators. These diagrams could be planar or non-planar diagrams, according to the value of  $n_i$ , where  $n_i$  is the number of propagators along the dashed lines in Figure (1). In the current paper, we are interested in the topologies whose maximal unitarity cut defines a curve. So we require the number of propagators to be  $\sum_{i=1}^{6} n_i = 11$ .

For type I diagram, we take the convention that the left loop is  $\ell_1$ , the middle loop is  $\ell_2$  and the right loop is  $\ell_3$ . Then we have the following inequalities for  $n_i$ ,

$$n_{\ell_1\ell_2} = n_1 + n_2 + n_5 + n_6 \le 8$$
,  $n_{\ell_2\ell_3} = n_3 + n_4 + n_5 + n_6 \le 8$ .

Of course we have assumed every  $1 \le n_i \le 4$  except  $0 \le n_5 \le 4$ , in order to generate all ladder type diagrams. However, due to the symmetries of diagrams, there will be overcounting from the solution of above inequalities. In order to remove the over-counting, we further require that

$$n_1 \ge n_2$$
 ,  $n_4 \ge n_3$  ,  $n_6 \ge n_5$  . (2.5)

These inequalities remove the over-counting from symmetries inside each left loop, middle loop and right loop. However, there is still symmetry between the left and right loops. The over-counting of this symmetry can be removed by following two sets of inequalities

(1) 
$$n_1 = n_4$$
,  $n_2 \ge n_3$ , (2)  $n_1 > n_4$ . (2.6)

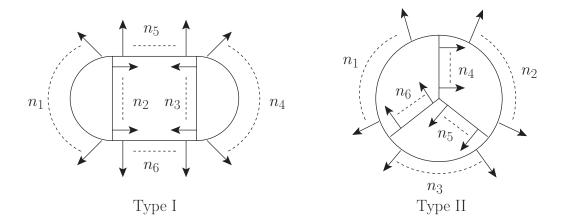


Figure 1. Basic topologies of three-loop ladder type diagrams and Mercedes-logo type diagrams.  $n_i$  is the number of propagators along the dashed line. All external momenta are massive, and all vertices are attached by external legs, which are not explicitly drawn in the figure.

The above inequalities generate 36 diagrams, denoted by  $(n_1, n_2, n_3, n_4, n_5, n_6)$  as

```
\begin{array}{l} (2,2,1,2,0,4)\;,\;(2,2,1,2,1,3)\;,\;(2,2,1,2,2,2)\;,\;(2,2,2,2,0,3)\;,\;(2,2,2,2,1,2)\;,\\ (3,1,1,2,0,4)\;,\;(3,1,1,2,1,3)\;,\;(3,1,1,2,2,2)\;,\;(3,1,1,3,0,3)\;,\;(3,1,1,3,1,2)\;,\\ (3,1,2,2,0,3)\;,\;(3,1,2,2,1,2)\;,\;(3,2,1,2,0,3)\;,\;(3,2,1,2,1,2)\;,\;(3,2,1,3,0,2)\;,\\ (3,2,1,3,1,1)\;,\;(3,2,2,2,0,2)\;,\;(3,2,2,2,1,1)\;,\;(3,2,2,3,0,1)\;,\;(3,3,1,2,0,2)\;,\\ (3,3,1,2,1,1)\;,\;(3,3,1,3,0,1)\;,\;(3,3,2,2,0,1)\;,\;(4,1,1,2,0,3)\;,\;(4,1,1,2,1,2)\;,\\ (4,1,1,3,0,2)\;,\;(4,1,1,3,1,1)\;,\;(4,1,1,4,0,1)\;,\;(4,1,2,2,0,2)\;,\;(4,1,2,2,1,1)\;,\\ (4,1,2,3,0,1)\;,\;(4,2,1,2,0,2)\;,\;(4,2,1,2,1,1)\;,\;(4,2,1,3,0,1)\;,\;(4,2,2,2,0,1)\;,\\ (4,3,1,2,0,1)\;.\end{array}
```

However, if any  $n_{\ell_i}=4$ , then the corresponding loop momentum  $\ell_i$  can be completed determined by the equations of unitarity cut. So this loop momentum is effectively the external momentum for the remaining loops. In this case, the curve associated with three-loop diagram is reduced to the curve associated with two-loop diagram. Similarly, if any  $n_{\ell_i\ell_j}=8$ , then the corresponding loop momenta  $\ell_i,\ell_j$  can be completed determined. The curve is reduced to the one associated with one-loop diagram. Among the 36 diagrams, there are still 13 diagrams whose curves can not be reduced to the ones associated with one-loop or two-loop diagrams. We shall study the topologies of these diagrams in the following sections.

For type II diagram, we take the convention that the left-top loop is  $\ell_1$ , the right-top loop is  $\ell_2$  and the bottom loop is  $\ell_3$ . Again we have

$$n_{\ell_1\ell_2} = n_1 + n_2 + n_4 \le 8$$
 ,  $n_{\ell_2\ell_3} = n_2 + n_3 + n_5 \le 8$  ,  $n_{\ell_1\ell_3} = n_1 + n_3 + n_6 \le 8$  .

Also we have  $1 \le n_i \le 4$ . This type of diagrams has symmetries by exchanging  $(n_1 \leftrightarrow n_4, n_3 \leftrightarrow n_5)$ , or  $(n_2 \leftrightarrow n_4, n_3 \leftrightarrow n_6)$  or  $(n_1 \leftrightarrow n_6, n_2 \leftrightarrow n_5)$ . By considering these

symmetries, we can generate 15 diagrams, denoted by  $(n_1, n_2, n_3, n_4, n_5, n_6)$  as

```
(2,2,3,1,1,2), (2,2,3,2,1,1), (2,1,3,2,1,2), (2,1,3,2,2,1), (2,2,2,2,2,1), (3,2,3,1,1,1), (3,1,3,2,1,1), (3,1,3,1,1,2), (1,2,3,3,1,1), (3,1,4,1,1,1), (1,1,4,3,1,1), (2,2,4,1,1,1), (2,1,4,1,2,1), (2,1,4,1,1,2), (2,1,4,2,1,1).
```

For diagrams with  $n_{\ell_i\ell_j}=8$  or  $n_{\ell_i}=4$ , the curves are reduced to the ones associated with one-loop triangle, two-loop double-box or crossed-box diagrams. Among the 15 diagrams, there are eight diagrams which can not be reduced. These are the eight three-loop Mercedes-logo diagrams which we will study in the following sections.

In summary, there are in total 13 + 8 = 21 three-loop diagrams generating algebraic system of non-trivial curves. Among them, 16 diagrams have a sub-two-loop diagram whose maximal unitarity cut also define curves. For these diagrams, we will present a recursive formula based on Riemann-Hurwitz formula, to compute the genus recursively from two-loop diagrams. The remaining five diagrams can not be computed by the recursive formula, so we will use the algorithm based on numeric algebraic geometry to study the genus.

# 3 Counting the ramified points of two-loop diagrams

As a warm-up exercise for three-loop analysis, let us briefly go through the study of two-loop diagrams in the framework of Riemann-Hurwitz formula (2.3). There are two diagrams whose equations of maximal unitarity cut define non-trivial irreducible curves. As it is well studied in many literatures [31, 46, 48, 50], the curve associated with double-box diagram has genus one and the curve associated with crossed-box diagram has genus three, obtained by directly computing the arithmetic genus and singular points of the curves, or inferred from the picture of Riemann spheres in the limit of degenerate kinematics.

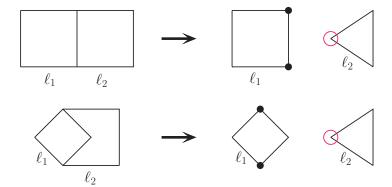
Notice that these two diagrams can be constructed from a box diagram and a triangle diagram as shown in Figure (2), by opening the vertex in the triangle diagram marked as red circle and connecting the two legs to the box diagram at the vertices marked as black dots respectively. If ignoring all equations from the box diagram, the equation system associated with triangle diagram itself defines a curve. Referring to the Riemann-Hurwitz formula, the genus of the curve associated with double-box diagram or crossed-box diagram is related to the genus of curve associated with triangle diagram, by considering the covering map

$$f: \mathcal{C}_{\square \square} \mapsto \mathcal{C}_{\triangle} \quad \text{or} \quad f: \mathcal{C}_{\square \square} \mapsto \mathcal{C}_{\triangle} .$$
 (3.1)

The cut equations of triangle diagram are given by

$$\ell^2 = 0$$
 ,  $(\ell - K_1)^2 - \ell^2 = 0$  ,  $(\ell - K_1 - K_2)^2 - \ell^2 = 0$  .

The latter two equations are linear in  $\ell$ , so there is only one quadratic equation after some algebraic manipulation of above three equations. By solving two variables with two linear equations, the remaining quadratic equation becomes equation of conics, and it is topological equivalent to genus zero Riemann sphere. So the only lacking data for computing the



**Figure 2**. Two-loop double-box diagram and crossed-box diagram constructed from one-loop box and triangle diagrams by connecting them in two different ways.

genus of double-box or crossed-box diagram is the ramified points of covering map (3.1). Since these two-loop diagrams have been separated into two parts  $\mathcal{C}_{\triangle}$  and  $\mathcal{P}_{\square}$ , for any given point  $P_i$  in the curve  $\mathcal{C}_{\triangle}$ , the four equations of  $\mathcal{P}_{\square}$  define points  $\{P_{i,1}, P_{i,2}, \dots, P_{i,m}\}$  in  $\mathcal{C}_{\square}$  or  $\mathcal{C}_{\square}$ . This means that the covering map (3.1) maps

$$\{P_{i,1}, P_{i,2}, \dots, P_{i,m}\} \mapsto P_i$$

from curves of two-loop diagrams to curve of triangle diagram. If all  $\{P_{i,1}, P_{i,2}, \dots, P_{i,m}\}$  are the same point, then the map f is ramified at the point  $P_i$ , and the ramification index is m.

We need to compute the ramified points and their ramification indices in the covering map (3.1). We use the same parametrization of loop momenta as in [31], and define  $\mathbf{x} = \{x_1, x_2, x_3, x_4\}$  and  $\mathbf{y} = \{y_1, y_2, y_3, y_4\}$  as the parametrization variables of  $\ell_1$  and  $\ell_2$  respectively. A function  $h(\mathbf{a}^{m_1}\mathbf{b}^{m_2})$  with argument  $\mathbf{a}^{m_1}\mathbf{b}^{m_2}$  denotes a function whose highest degree monomials are terms of  $\prod_{k=1}^{m_1} a_{i_k} \prod_{k=1}^{m_2} b_{j_k}$ , where  $a_{i_k}, b_{i_k}$  could be any elements in  $\mathbf{a}, \mathbf{b}$ . So  $h(\mathbf{x}^2)$  is a quadratic function of  $x_i$ , while  $h(\mathbf{x}\mathbf{y})$  is also a quadratic function of  $x_iy_j$ , but a linear function with respective to  $x_i$  or  $y_i$  individually. Among the seven equations of maximal unitarity cut, there are four linear equations and three quadratic equations. Using the linear equations, we can always solve two of  $x_i$ 's and two of  $y_i$ 's. Define the remaining variables as  $\mathbf{x}_s = \{x_1, x_2\}, \mathbf{y}_s = \{y_1, y_2\}$ , then the remaining three quadratic equations are equations of  $\mathbf{x}_s$  and  $\mathbf{y}_s$ . The covering map (3.1) actually maps

$$C_{\square} : \begin{cases} Q_{1}(\mathbf{x}^{2}) = 0 \\ L_{1}(\mathbf{x}) = 0 \\ L_{2}(\mathbf{x}) = 0 \\ Q_{2}(\mathbf{x}\mathbf{y}) = 0 \\ Q_{3}(\mathbf{y}^{2}) = 0 \\ L_{3}(\mathbf{y}) = 0 \\ L_{4}(\mathbf{y}) = 0 \end{cases} \quad \text{or} \quad C_{\square} : \begin{cases} Q_{1}(\mathbf{x}^{2}) = 0 \\ L_{1}(\mathbf{x}) = 0 \\ Q_{2}(\mathbf{x}\mathbf{y}) = 0 \\ L_{2}(\mathbf{x}, \mathbf{y}) = 0 \\ L_{2}(\mathbf{x}, \mathbf{y}) = 0 \\ L_{3}(\mathbf{y}) = 0 \\ L_{3}(\mathbf{y}) = 0 \\ L_{4}(\mathbf{y}) = 0 \end{cases} . \quad (3.2)$$

Solving the linear equations in double-box or crossed-box diagram, we get

$$\mathbf{x} \mapsto \mathbf{x}_s$$
,  $\mathbf{y} \mapsto \mathbf{y}_s$  or  $\mathbf{x} \mapsto \mathbf{x}_s, \mathbf{y}_s$ ,  $\mathbf{y} \mapsto \mathbf{y}_s$ .

So we can simplify the covering map as

$$C_{\square}: \begin{cases} Q_1(\mathbf{x}_s^2) = 0 \\ Q_2(\mathbf{x}_s \mathbf{y}_s) = 0 \\ Q_3(\mathbf{y}_s^2) = 0 \end{cases} \quad \text{or} \quad C_{\square}: \begin{cases} Q_1(\mathbf{x}_s^2, \mathbf{x}_s \mathbf{y}_s, \mathbf{y}_s^2) = 0 \\ Q_2(\mathbf{x}_s \mathbf{y}_s, \mathbf{y}_s^2) = 0 \\ Q_3(\mathbf{y}_s^2) = 0 \end{cases} \quad \mapsto C_{\triangle}: Q_3(\mathbf{y}_s^2) = 0 . \quad (3.3)$$

Since  $Q_1$  is quadratic in  $\mathbf{x}_s$  but  $Q_2$  is linear in  $\mathbf{x}_s$ , they define two covering sheets over Riemann sphere  $\mathcal{C}_{\triangle}$ , so the covering map is double cover. For any given point  $P_i = \{y_1^P, y_2^P\}$  in the curve  $\mathcal{C}_{\triangle}$ , the joint equations  $Q_1 = Q_2 = 0$  can be used to solve  $\{x_1, x_2\}$ , and it has two solutions because of the quadratic properties. Generally the two solutions are distinct, however when the discriminant equals to zero, they coincide in the same point and produce a ramified point with ramification index  $e_P = 2$ .

Let us generically consider two equations

$$a_1x_1^2 + a_2x_1x_2 + a_3x_2^2 + a_4x_1 + a_5x_2 + a_0 = 0$$
 ,  $b_1x_1 + b_2x_2 + b_0 = 0$ .

The discriminant  $\Delta$  is

$$\Delta = a_2^2 b_0^2 - 4a_1 a_3 b_0^2 + 4a_3 a_4 b_0 b_1 - 2a_2 a_5 b_0 b_1 - 4a_0 a_3 b_1^2 + a_5^2 b_1^2 -2a_2 a_4 b_0 b_2 + 4a_1 a_5 b_0 b_2 + 4a_0 a_2 b_1 b_2 - 2a_4 a_5 b_1 b_2 - 4a_0 a_1 b_2^2 + a_4^2 b_2^2 .$$
 (3.4)

A given point  $P_i$  in curve  $\mathcal{C}_{\triangle}: Q_3(\mathbf{y}_s^2) = 0$  should also follow the constraint  $\Delta(y_1, y_2) = 0$ , if it is a ramified point. So these two equations completely determine the location of ramified points. In the double-box case, all  $a_i$ 's are independent of  $\mathbf{y}_s$ , while  $b_i$ 's are linear functions of  $\mathbf{y}_s$ , so the discriminant is generic quadratic function of  $\mathbf{y}_s$ . By Bézout's theorem, the two equations define  $2 \times 2 = 4$  distinct points, which are the ramified points with index  $e_P = 2$ . In the crossed-box case,  $a_1, a_2, a_3$  are independent of  $\mathbf{y}_s$ ,  $a_4, a_5, b_1, b_2$  are linear in  $\mathbf{y}_s$  and  $a_0, b_0$  are quadratic in  $\mathbf{y}_s$ , so  $\Delta(y_1, y_2)$  are generic function of degree four in  $\mathbf{y}_s$ . The two equations define  $2 \times 4 = 8$  ramified points with ramification index  $e_P = 2$ . Using Riemann-Hurwitz formula, we get

$$2g_{\square} - 2 = 2(2g_{\triangle} - 2) + 4(2 - 1) \rightarrow g_{\square} = 1$$
,  
 $2g_{\square} - 2 = 2(2g_{\triangle} - 2) + 8(2 - 1) \rightarrow g_{\square} = 3$ ,

which agree with the known results in other literatures [31, 46, 48, 50].

To summarize, in order to compute the genus of curve associated with two-loop diagrams from genus of curve associated with one-loop diagram, we separate equations of maximal unitarity cut into  $\mathcal{P}_{\square}$  and  $\mathcal{C}_{\triangle}$ . For given point in  $\mathcal{C}_{\triangle}$ , equations of  $\mathcal{P}_{\square}$  always give two distinct solutions unless the discriminant of  $\mathcal{P}_{\square}$  is zero. This additional constraint together with curve equations  $\mathcal{C}_{\triangle}$  provide all information about the ramified points.

#### 4 Counting the ramified points of three-loop diagrams

The same discussion can be generalized to compute the genus of curve associated with three-loop diagrams from genus of curve associated with two-loop diagrams, if the threeloop diagram has a sub-two-loop which also defines a curve. For these three-loop diagrams, we can always separate cut equations into  $\mathcal{P}_{\square}$  together with  $\mathcal{C}_{\square}$  or  $\mathcal{C}_{\square}$ . Since  $g_{\square}$  and  $g_{\square}$  are known, the only data we need to know is the ramified points. For ladder type diagrams, among the eleven cut equations, there are five quadratic equations and six linear equations, while for Mercedes-logo type diagrams, there are six quadratic equations and five linear equations.

We will discuss how to count the ramified points for these two types of diagrams in this section. Defining  $\mathbf{x} = \{x_1, x_2, x_3, x_4\}$ ,  $\mathbf{y} = \{y_1, y_2, y_3, y_4\}$  and  $\mathbf{z} = \{z_1, z_2, z_3, z_4\}$  as parametrization variables for  $\ell_1, \ell_2, \ell_3$  respectively, where  $\ell_1$  is the loop momentum in box diagram, the number of ramified points is given by

$$N = 8u(1 - m_{xz} + (m_{xy} + m_{xz})(1 - uv))(1 + m'_y)$$

$$+8uv(m_{xy} + m_{xz})(1 + m'_{yz}) + 8v(1 - m_{xy} + (m_{xy} + m_{xz})(1 - uv))(1 + m'_z) .$$

$$(4.1)$$

where  $u = n_{xy} - m_{xy}$ ,  $v = n_{nz} - m_{xz}$ , and the ramification indices are  $e_P = 2$ .  $n_x$ ,  $n_y$ ,  $n_z$ ,  $n_{xy}$ ,  $n_{xz}$ ,  $n_{yz}$  are the number of equations containing  $\{\mathbf{x}\}$ ,  $\{\mathbf{y}\}$ ,  $\{\mathbf{z}\}$ ,  $\{\mathbf{x},\mathbf{y}\}$ ,  $\{\mathbf{x},\mathbf{z}\}$ ,  $\{\mathbf{y},\mathbf{z}\}$  respectively, and  $m_x$ ,  $m_y$ ,  $m_z$ ,  $m_{xy}$ ,  $m_{xz}$ ,  $m_{yz}$  are the number of linear equations containing  $\{\mathbf{x}\}$ ,  $\{\mathbf{y}\}$ ,  $\{\mathbf{z}\}$ ,  $\{\mathbf{x},\mathbf{y}\}$ ,  $\{\mathbf{x},\mathbf{z}\}$ ,  $\{\mathbf{y},\mathbf{z}\}$  respectively. Also

$$m'_y = \left\lfloor \frac{3 - m_y}{2} \right\rfloor , \quad m'_z = \left\lfloor \frac{3 - m_z}{2} \right\rfloor , \quad m'_{yz} = \left\lfloor \frac{3 - m_{yz}}{2} \right\rfloor ,$$

where |a| is the floor function giving the integer part of a.

#### 4.1 Ladder type diagrams

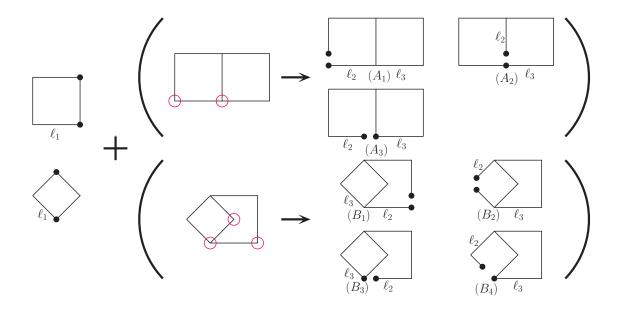
The ladder type diagrams can be constructed from inserting box diagram into two-loop diagrams at the vertices marked as red circles as shown in Figure (3). Depending on the way of opening the vertex, there are in total seven different ways connecting to the two-loop diagrams, marked as black dots in the seven diagrams in Figure (3). For this type diagrams, we take the convention that  $\ell_1, \ell_2$  have shared propagators, thus u = 1, v = 0. Then the formula (4.1) is simplified to

$$N = 8(1 + m_{xy})(1 + m_y') . (4.2)$$

Since  $m_{xy}$ ,  $m'_y$  can either be one or zero, from (4.2) we see that N could be 8,16 and 32. It is also interesting to notice that N picks up no information in the  $\ell_3$  loop. In fact, since (1+m)=0 if m=0 and (1+m)=2 if m=1, we can artificially write  $(1+m)=2^m$ . Then (4.2) can be expressed as

$$N = 8 \times 2^{m_{xy}} \times 2^{m'_y} \ . \tag{4.3}$$

This reformulation provides a diagrammatic meaning for the counting of ramified points which we will show below.



**Figure 3**. Different ways of connecting one-loop box diagram and two-loop double-box, crossed-box diagrams to construct three-loop ladder type diagrams. Vertex of two-loop diagram marked as red circle is opened, and the corresponding internal lines are connected to the one-loop box diagram at the vertices marked as black dots.

For the ladder type diagrams, the covering map from curves associated with three-loop diagrams to curves associated with two-loop diagrams is given by

$$C_{\square, \lozenge + \square, \square} : \begin{cases} Q_{1}(\mathbf{x}^{2}) = 0 \\ Q_{2}(\mathbf{x}\mathbf{y}) = 0 \\ L'_{1} = 0 \\ L'_{2} = 0 \\ Q_{3}(\mathbf{y}^{2}) = 0 \\ Q_{4}(\mathbf{y}\mathbf{z}) = 0 \\ Q_{5}(\mathbf{z}^{2}) = 0 \end{cases} \mapsto C_{\square, \square} : \begin{cases} Q_{3}(\mathbf{y}^{2}) = 0 \\ Q_{4}(\mathbf{y}\mathbf{z}) = 0 \\ Q_{5}(\mathbf{z}^{2}) = 0 \\ L_{1} = 0 \\ L_{2} = 0 \\ L_{3} = 0 \\ L_{4} = 0 \end{cases}$$

$$(4.4)$$

Although  $Q_2(\mathbf{x}\mathbf{y}) = 0$  is a quadratic equation, it is linear in  $\mathbf{x}$ , so there is only one quadratic equation in  $\mathbf{x}$ . Anyway, equations  $Q_1(\mathbf{x}^2) = Q_2(\mathbf{x}\mathbf{y}) = L_1' = L_2' = 0$  define two covering sheets over Riemann surface  $\mathcal{C}_{\square}$  or  $\mathcal{C}_{\square}$ , just as in the analysis of mapping two-loop diagrams to one-loop diagrams. So it is a double cover. Points in the curve defined by  $Q_3 = Q_4 = Q_5 = 0$ ,  $L_i = 0$ , i = 1, 2, 3, 4 become ramified points if they follow the additional constraint  $\Delta(y_1, y_2, z_1, z_2) = 0$ , which is the discriminant (3.4) of  $Q_1 = Q_2 = L_1' = L_2' = 0$ . Equations  $\Delta = Q_3 = Q_4 = Q_5 = 0$ ,  $L_i = 0$ , i = 1, 2, 3, 4 define a zero-dimensional ideal  $I = \langle \Delta, Q_3, Q_4, Q_5, L_1, L_2, L_3, L_4 \rangle$  in polynomial ring  $\mathbb{C}[y_1, y_2, y_3, y_4, z_1, z_2, z_3, z_4]$ , and the number of distinct solutions equals to the degree of ideal. The up-bound of distinct point

solutions is  $\deg[\Delta]\deg[Q_3]\deg[Q_4]\deg[Q_5]$ . Numerically, the degree of ideal can be computed by the Gröbner basis of ideal, which is the degree of leading term in Gröbner basis, by many algorithms (for example Macaulay2 [72]). However, we want to compute the ramified points without explicit computations. Notice that among the seven cut equations of subtwo-loop part, only the four linear equations are different. The linear equations of seven diagrams in Figure (3) are given by

$$\begin{cases} L_1^{A_1}(\mathbf{y}) = 0 \\ L_2^{A_1}(\mathbf{y}) = 0 \\ L_3^{A_1}(\mathbf{z}) = 0 \end{cases}, \begin{cases} L_1^{A_2}(\mathbf{y}, \mathbf{z}) = 0 \\ L_2^{A_2}(\mathbf{y}, \mathbf{z}) = 0 \\ L_3^{A_2}(\mathbf{z}) = 0 \end{cases}, \begin{cases} L_1^{A_3}(\mathbf{y}) = 0 \\ L_2^{A_3}(\mathbf{y}) = 0 \\ L_3^{A_3}(\mathbf{z}) = 0 \end{cases}, \\ L_4^{A_2}(\mathbf{z}) = 0 \end{cases}$$

and

$$\begin{cases} L_1^{B_1}(\mathbf{y}) = 0 \\ L_2^{B_1}(\mathbf{y}) = 0 \\ L_3^{B_1}(\mathbf{z}) = 0 \end{cases}, \begin{cases} L_1^{B_2}(\mathbf{y}) = 0 \\ L_2^{B_2}(\mathbf{y}, \mathbf{z}) = 0 \\ L_3^{B_2}(\mathbf{z}) = 0 \end{cases}, \begin{cases} L_1^{B_3}(\mathbf{y}) = 0 \\ L_2^{B_3}(\mathbf{y}) = 0 \\ L_3^{B_3}(\mathbf{z}) = 0 \end{cases}, \begin{cases} L_1^{B_4}(\mathbf{y}) = 0 \\ L_2^{B_3}(\mathbf{y}) = 0 \\ L_3^{B_3}(\mathbf{z}) = 0 \end{cases}, \begin{cases} L_1^{B_4}(\mathbf{y}) = 0 \\ L_2^{B_4}(\mathbf{y}, \mathbf{z}) = 0 \\ L_3^{B_4}(\mathbf{z}) = 0 \end{cases}.$$

It is clear that for  $A_1, A_3, B_1, B_3, m'_y = 0$  and for  $A_2, B_2, B_4, m'_y = 1$ . So we can assign a factor

$$N_{\ominus} = 1 \text{ to } A_1, A_3, B_1, B_3 , N_{\ominus} = 2 \text{ to } A_2, B_2, B_4 ,$$
 (4.5)

in Figure (3). For the box diagram part, we have  $m_{xy} = 0$  for  $\mathcal{P}_{\square}$  and  $m_{xy} = 1$  for  $\mathcal{P}_{\lozenge}$ . So we can assign a factor

$$N_{\bigcirc} = 1$$
 to  $P_{\square}$  and  $N_{\bigcirc} = 2$  to  $P_{\Diamond}$ . (4.6)

The genus of curve associated with these three-loop ladder type diagrams can be computed from genus of curve associated with two-loop double-box or crossed-box diagram via Riemann-Hurwitz formula as

$$g_{\square,\lozenge+\square\square,\boxtimes} = 2g_{\square\square,\boxtimes} - 1 + 4(1 + m_{xy})(1 + m_y') , \qquad (4.7)$$

or diagrammatically as

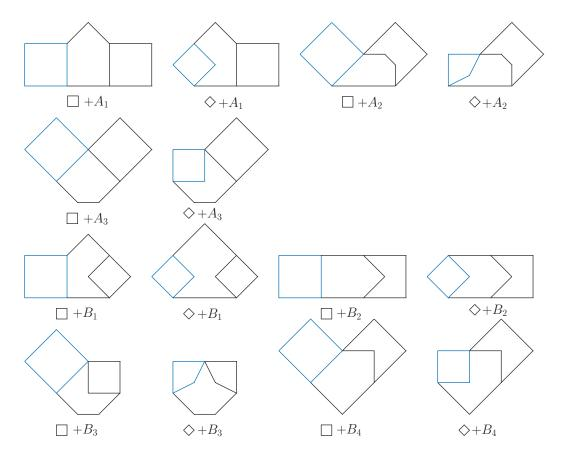
$$g_{\square,\lozenge+\square\square, \square} = 2g_{\square\square,\square} - 1 + 4N_{\bigcirc} \times N_{\ominus} \ . \tag{4.8}$$

The computation can be done by just looking at the diagrams.

To finish this subsection, let us present the results for ladder type diagrams. There are 13 diagrams whose cut equations define non-trivial curves. Twelve of them have a sub-two-loop double-box or crossed-box diagram, denoted by  $(n_1, n_2, n_3, n_4, n_5, n_6)$  as

$$\begin{array}{c} (2,2,2,2,2,1) \ , \ (3,1,1,3,2,1) \ , \ (3,1,2,2,2,1) \ , \ (3,2,1,3,1,1) \ , \ (3,2,2,2,1,1) \ , \\ (2,2,2,2,0,3) \ , \ (3,1,1,3,0,3) \ , \ (3,1,2,2,0,3) \ , \ (3,2,1,3,0,2) \ , \ (3,2,2,2,0,2) \ , \\ (3,3,1,3,0,1) \ , \ (3,3,2,2,0,1) \ . \end{array}$$

Genus of these twelve diagrams can be computed by the recursive formula (4.7) or (4.8). The construction of these diagrams are shown in Figure (4). With the known results  $g_{\square} = 1$  and  $g_{\boxtimes} = 3$ , using formula (4.7), we can compute the genus as



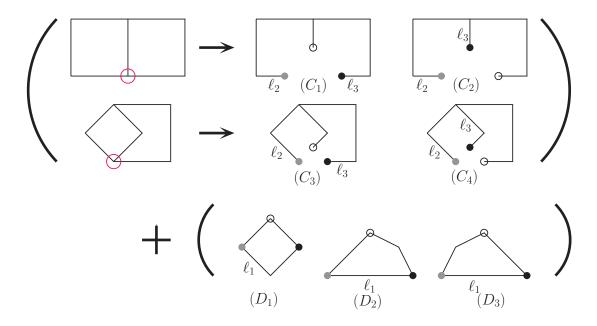
**Figure 4.** Three-loop ladder type diagrams constructed from one-loop box diagram and two-loop double-box, crossed-box diagrams. Every vertex is attached by massive external legs, which are not explicitly shown in the figure. Diagrams  $(\lozenge + A_1)$  and  $(\square + B_1)$  are the same, while diagrams  $(\lozenge + A_3)$  and  $(\square + B_3)$  are also the same. So there are in total twelve distinct diagrams.

	$A_1$	$A_2$	$A_3$	$B_1$	$B_2$	$B_3$	$B_4$
	5	9	5	9	13	9	13
$\Diamond$	9	17	9	13	21	13	21

Note that diagram  $(\lozenge + A_1)$  and  $(\square + B_1)$  are the same diagram, while diagram  $(\lozenge + A_3)$  and  $(\square + B_3)$  are also the same diagram.

#### 4.2 Mercedes-logo type diagrams

The Mercedes-logo type diagrams can be constructed by inserting box-diagram into double-box diagram or crossed-box diagram at the vertices marked as red circles in Figure (5). There are four different ways of connecting to the two-loop diagrams and three different ways of connecting to the box diagram, as shown in Figure (5). They are connected at the vertices marked as dots, corresponding to the color of dots. Discussion on the equations of sub-two-loop diagram has no difference from ladder type diagrams. However, equations in the  $\mathcal{P}_{\square}$  part become different. There are three quadratic equations  $Q_1(\mathbf{x}^2) = 0$ ,  $Q_2(\mathbf{x}\mathbf{y}) = 0$  and  $Q_3(\mathbf{x}\mathbf{z}) = 0$ , but only one linear equation. The covering map from Mercedes-logo type



**Figure 5.** Different ways of connecting one-loop box diagram and two-loop double-box, crossed-box diagrams to construct three-loop Mercedes-logo type diagrams. Vertex of two-loop diagram marked as red circle is opened, and the internal lines are connected to the one-loop box diagram at the vertices marked as dots, corresponding to the color of dots.

diagram to double-box or crossed-box diagram is then given by

$$C_{D_{i}+C_{j}}: \begin{cases} Q_{1}(\mathbf{x}^{2}) = 0 \\ Q_{2}(\mathbf{x}\mathbf{y}) = 0 \\ Q_{3}(\mathbf{x}\mathbf{z}) = 0 \\ L'_{1} = 0 \\ Q_{4}(\mathbf{y}^{2}) = 0 \\ Q_{5}(\mathbf{y}\mathbf{z}) = 0 \\ Q_{5}(\mathbf{z}^{2}) = 0 \end{cases} \mapsto C_{\square,\square}: \begin{cases} Q_{4}(\mathbf{y}^{2}) = 0 \\ Q_{5}(\mathbf{y}\mathbf{z}) = 0 \\ Q_{6}(\mathbf{z}^{2}) = 0 \\ L_{1} = 0 \\ L_{2} = 0 \\ L_{3} = 0 \\ L_{4} = 0 \end{cases}$$

$$(4.9)$$

Since equations  $Q_2 = Q_3 = L'_1 = 0$  are always linear in  $\mathbf{x}$ , there is in fact only one quadratic equation in  $\mathbf{x}$ , and it defines two covering sheets over  $\mathcal{C}_{\square,\square}$ . For any given point in the curve, equations  $Q_1 = Q_2 = Q_3 = L'_1 = 0$  gives two solutions. Only when the discriminant equals to zero, these two solutions coincide to each other. In this case the point P becomes ramified point with ramification index  $e_P = 2$ . For our convention, u = v = 1, then the number of ramified points is given by

$$N = 8(2 + m'_y + m'_z + m_{xy}(m'_{yz} - m'_z) + m_{xz}(m'_{yz} - m'_y)). (4.10)$$

As noted before, at most one of  $m_{xy}$ ,  $m_{xz}$  could be one. If  $m_{xy} = m_{xz} = 0$ , then  $N = 8(2 + m'_y + m'_z)$ . If  $m_{xy} = 1$ ,  $m_{xz} = 0$ , then  $N = 8(2 + m'_y + m'_{yz})$ . Similarly, if  $m_{xy} = 0$ ,  $m_{xz} = 1$ ,

then  $N = 8(2 + m'_z + m'_{yz})$ . So for given number of each propagators, N could be 16, 24 or 32

For the sub-two-loop diagram, the four linear equations of four diagrams in Figure (5) are given by

$$\begin{cases} L_1^{C_1}(\mathbf{y}) = 0 \\ L_2^{C_1}(\mathbf{y}) = 0 \\ L_3^{C_1}(\mathbf{z}) = 0 \end{cases}, \begin{cases} L_1^{C_2}(\mathbf{y}) = 0 \\ L_2^{C_2}(\mathbf{y}) = 0 \\ L_3^{C_2}(\mathbf{y}, \mathbf{z}) = 0 \end{cases}, \begin{cases} L_1^{C_3}(\mathbf{y}) = 0 \\ L_2^{C_3}(\mathbf{y}, \mathbf{z}) = 0 \\ L_3^{C_3}(\mathbf{z}) = 0 \end{cases}, \begin{cases} L_1^{C_4}(\mathbf{y}) = 0 \\ L_2^{C_3}(\mathbf{y}, \mathbf{z}) = 0 \\ L_3^{C_3}(\mathbf{z}) = 0 \end{cases}, \begin{cases} L_1^{C_4}(\mathbf{y}) = 0 \\ L_2^{C_4}(\mathbf{z}) = 0 \\ L_3^{C_4}(\mathbf{y}, \mathbf{z}) = 0 \end{cases}$$

So we have

$$\begin{aligned} C_1: \ m'_y &= 0 \ , \ m'_z &= 0 \ , \ m'_{yz} &= 1 \ , \ C_2: \ m'_y &= 0 \ , \ m'_z &= 1 \ , \ m'_{yz} &= 0 \ , \\ C_3: \ m'_y &= 1 \ , \ m'_z &= 1 \ , \ m'_{yz} &= 1 \ , \ m'_{yz} &= 0 \ . \end{aligned}$$

For the box part, we have

$$D_1: m_{xy} = 0$$
 ,  $m_{xz} = 0$  ,  $D_2: m_{xy} = 0$  ,  $m_{xz} = 1$  ,  $D_3: m_{xy} = 1$  ,  $m_{xz} = 0$  .

With above information, we can simply write down the genus of Mercedes-logo type diagrams by Riemann-Hurwitz formula. The recursive formula is given by

$$g_{C_i+D_j} = 2g_{\square,\square} - 1 + 4(2 + m'_y + m'_z + m_{xy}(m'_{yz} - m'_z) + m_{xz}(m'_{yz} - m'_y))$$
. (4.11)

To finish this subsection, we present the results for Mercedes-logo type diagrams. By naively combining  $C_i$ ,  $D_j$ , there are in total twelve diagrams, as shown in Figure (6). The genus is given by

	$C_1$	$C_2$	$C_3$	$C_4$
$D_1$	9	13	17	21
$D_2$	13	13	17	17
$D_3$	13	9	21	17

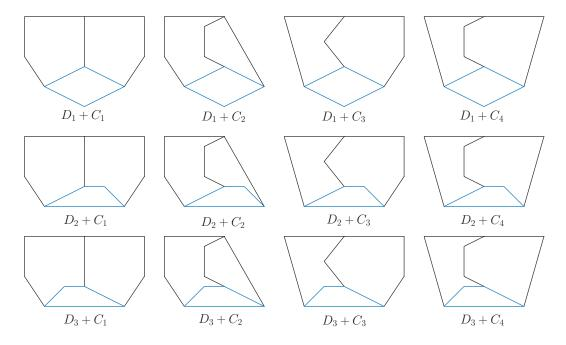
However, by loop momenta redefinition, we find that there are in fact only four different diagrams in Figure (6), denoted by  $(n_1, n_2, n_3, n_4, n_5, n_6)$  as

$$(2,2,3,1,1,2)$$
,  $(2,1,3,2,1,2)$ ,  $(3,2,3,1,1,1)$ ,  $(3,1,3,2,1,1)$ .

Diagrams with the same genus in above table are the same diagram after loop momenta redefinition.

#### 4.3 The derivation of formula

In order to have a general discussion, let us write the eleven equations of maximal unitarity cut in a general form. We always assume to have already reduced as many equations as possible to linear equations by algebraic manipulation of performing  $D_i - D_j$ .



**Figure 6.** Three-loop Mercedes-logo type diagrams constructed from one-loop box diagram and two-loop double-box, crossed-box diagrams. Every vertex is attached by massive external legs, which are not explicitly shown in the figure. By loop momentum redefinition, there are only four distinct diagrams among the twelve diagrams.

The four equations of box diagram can be expressed as

$$f_1 = 0 = x_1 x_2 + y_1 y_2 (4.12)$$

$$f_2 = 0 = x_1 y_2^u + x_2 y_1^u + x_3 y_4^u + x_4 y_3^u + \sum_{i=1}^4 a_i (x_i - y_i^u) + a_0 , \qquad (4.13)$$

$$f_3 = 0 = x_1 z_2^v + x_2 z_1^v + x_3 z_4^v + x_4 z_3^v + \sum_{i=1}^4 b_i (x_i + z_i^v) + b_0 , \qquad (4.14)$$

$$f_4 = 0 = c_1 x_1 + c_2 x_2 + c_3 x_3 + c_4 x_4 + w(\mathbf{y}^{m_{xy}}, \mathbf{z}^{m_{xz}}) + c_0 , \qquad (4.15)$$

where  $u = (n_{xy} - m_{xy})$ ,  $v = (n_{xz} - m_{xz})$  are the number of quadratic equations containing  $\{\mathbf{x}, \mathbf{y}\}$  and  $\{\mathbf{x}, \mathbf{z}\}$  respectively. Since the box diagram part contains four propagators, we have  $n_x + n_{xy} + n_{xz} = 4$ . The function

$$w(\mathbf{y}^{m_{xy}}, \mathbf{z}^{m_{xz}}) = \sum_{i=1}^{4} c_i (-y_i^{m_{xy}} + z_i^{m_{xz}})$$
(4.16)

is a linear function of either  $\mathbf{y}$  or  $\mathbf{z}$ , since  $m_{xy}, m_{xz}$  can take the value of one or zero, but they can not take the value of one simultaneously. Consequently, equation  $f_4 = 0$  could be a linear function of either  $\{\mathbf{x}\}$ ,  $\{\mathbf{x},\mathbf{y}\}$  or  $\{\mathbf{x},\mathbf{z}\}$ . Note that in our convention, there will always be a quadratic equation of  $\{\mathbf{x},\mathbf{y}\}$ , so  $u \equiv 1$ . We keep it undefined just for generality.

The cut equations for two-loop diagram part can be expressed as

$$g_1 = 0 = y_1 y_2 + y_3 y_4 (4.17)$$

$$g_2 = 0 = z_1 z_2 + z_3 z_4 (4.18)$$

$$g_3 = 0 = y_1 z_2 + y_2 z_1 + y_3 z_4 + y_4 z_3 + \sum_{i=1}^{4} d_i (y_i + z_i) + d_0 , \qquad (4.19)$$

together with other four linear equations  $g_4 = g_5 = g_6 = g_7 = 0$  of  $\{\mathbf{y}, \mathbf{z}\}$ .

The ramified points are defined by above seven equations of sub-two-loop part together with the discriminant of  $\mathbf{x}$  computed from box diagram part. It is a zero-dimensional ideal, and always has finite number of point solutions. Let us start from the analysis of discriminant. By solving three  $x_i$ 's with equations  $f_2 = f_3 = f_4 = 0$ , we can write  $f_1 = 0$  as a quadratic equation of remaining one variable  $x_i$ . It is simple to compute the discriminant of this quadratic equation, although the explicit expression is too tedious to write down. The result takes the schematic form

$$\Delta = h_1(\mathbf{y}^{2u}\mathbf{z}^{2v}) + wh_2(\mathbf{y}^{2u}\mathbf{z}^{2v}) + w^2h_3(\mathbf{y}^{2u}\mathbf{z}^{2v}) , \qquad (4.20)$$

where  $h_i$ 's are generic polynomials of  $\{\mathbf{y}, \mathbf{z}\}$  with the degree dependence as shown in the argument. Note that we do not explicitly write down the dependence of lower degree monomials in  $h_i$ 's. It is clear that if

$$v = 0$$
 ,  $m_{xy} = m_{xz} = 0$  ,  $\Delta = \Delta(\mathbf{y}^2)$  of degree 2 ,  $v = 0$  ,  $m_{xy}$  or  $m_{xz} = 1$  ,  $\Delta = \Delta(\mathbf{y}^{2+2m_{xy}}\mathbf{z}^{2m_{xz}})$  of degree 4 ,  $v = 1$  ,  $m_{xy} = m_{xz} = 0$  ,  $\Delta = \Delta(\mathbf{y}^2\mathbf{z}^2)$  of degree 4 ,  $v = 1$  ,  $m_{xy}$  or  $m_{xz} = 1$  ,  $\Delta = \Delta(\mathbf{y}^{2+2m_{xy}}\mathbf{z}^{2+2m_{xz}})$  of degree 6 .

If other equations  $g_i = 0$  are generic, then above information of  $\{\mathbf{y}, \mathbf{z}\}$  dependence in  $\Delta$  is sufficient to determine the number of point solutions by convex hull polytope method. However, given the special form  $g_1, g_2, g_3$  in (4.17), (4.18) and (4.19), there are non-trivial cancelation in  $\Delta$  we need to explore. The cancelation happens when u = v = 1. Naively, in this case  $h_3(y_{i_1}y_{i_2}z_{j_1}z_{j_2})$  is a degree four polynomial. All monomials of degree four in  $h_3$  are given by

$$(y_1z_2 + y_2z_1 + y_3z_4 + y_4z_3)^2 - 4(y_1y_2 + y_3y_4)(z_1z_2 + z_3z_4)$$
.

We can rewrite it as

$$g_3^2 - 2g_3 \left( \sum_{i=1}^4 d_i(y_i + z_i) + d_0 \right) + \left( \sum_{i=1}^4 d_i(y_i + z_i) + d_0 \right)^2 - 4g_1g_2$$
.

So if  $g_1 = g_2 = g_3 = 0$ , it reduces to a polynomial of degree two. Similarly, all monomials of degree three in  $h_3$  can be rewritten as

$$\sum_{i=1}^{4} 2a_i(z_ig_3 - 2y_ig_2) + \sum_{i=1}^{4} 2b_i(y_ig_3 - 2z_ig_1) + \text{lower degree monomial}.$$

So it can also be reduced to lower degree monomials provided  $g_1 = g_2 = g_3 = 0$ . In this case,  $h_3(\mathbf{y}^2, \mathbf{yz}, \mathbf{z}^2)$  is actually a generic polynomial of degree two. The same cancelation happens for  $h_2$ . All monomials of degree four in function  $h_2$  can be rewritten as

$$\left(\sum_{i=1}^{4} a_i y_i\right) \sum_{i=1}^{4} 2c_i (z_i g_3 - 2y_i g_2) - \left(\sum_{i=1}^{4} b_i z_i\right) \sum_{i=1}^{4} 2c_i (y_i g_3 - 2z_i g_1) + \text{lower degree monomial}.$$

So when considering  $g_1 = g_2 = g_3 = 0$ ,  $h_2$  is a generic polynomial of degree three  $h_2(\mathbf{y}^2\mathbf{z},\mathbf{y}\mathbf{z}^2)$ . The discriminant  $\Delta$  can at most be degree four when w is  $\mathbf{y}$  or  $\mathbf{z}$ -dependent.

A further observation on  $f_i$  shows that, the dependence of linear terms in  $f_2$ ,  $f_3$ ,  $f_4$  are in fact not arbitrary. For example, when u=1, in the quadratic polynomial  $f_2$ , the eight linear terms have only four arbitrary pre-factors  $a_i$ , i=1,2,3,4, and  $(x_i-y_i)$  always appear together. It is the same for  $f_3$  when v=1,  $(x_i+z_i)$  will always appear as one single item, and there are only four arbitrary pre-factors. Also in  $f_4$ , we always have  $(x_i-y_i^{m_{xy}}+z_i^{m_{xz}})$  as a single item appearing in the linear equation. This observation leads to non-trivial reformulation for the discriminant when combined with equations  $g_1=g_2=g_3=0$ , while w is  $\mathbf{y}$  or  $\mathbf{z}$ -dependent. More explicitly, when u=v=1 and  $m_{xy}=1, m_{xz}=0$ , the discriminant (4.20) becomes a polynomial of degree four, while the highest degree of  $\mathbf{y}$  is four and the highest degree of  $\mathbf{z}$  is two. If we redefine  $z_i=\widetilde{z}_i-y_i$ , then the discriminant can be rewritten as

$$\Delta = \sum_{i,j=1}^{4} \widetilde{h}_{1,ij}(\mathbf{y}^2) \widetilde{z}_i \widetilde{z}_j + \sum_{i=1}^{4} \widetilde{h}_{2,i}(\mathbf{y}^3) \widetilde{z}_i + \widetilde{h}_3(\mathbf{y}^4) .$$

It can be found that  $\tilde{h}_3(\mathbf{y}^4) = (y_1y_2 + y_3y_4)h_3'(\mathbf{y}^2)$ , so it vanishes in case that  $g_1 = 0$ . The  $\tilde{h}_{2,i}$  does not vanish individually, however the summation  $\sum_{i=1}^4 \tilde{h}_{2,i}(\mathbf{y}^3)(y_i + z_i)$  vanishes when combined with the equations  $g_1 = g_2 = g_3 = 0$ . So finally the discriminant can be expressed as

$$\Delta = \sum_{i,j=1}^{4} \widetilde{h}_{1,ij}(\mathbf{y}^2)(y_i + z_i)(y_j + z_j) = \Delta(\mathbf{y}^2(\mathbf{y} + \mathbf{z})^2).$$

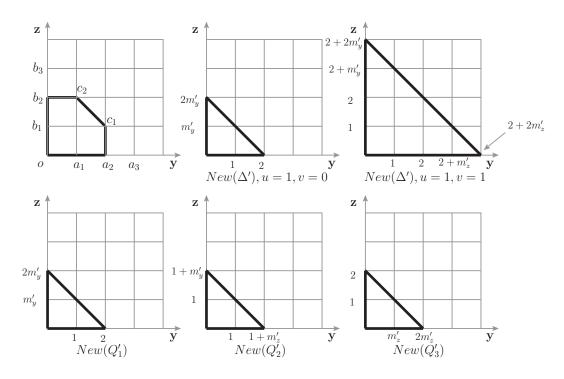
Similarly, when  $m_{xy} = 0, m_{xz} = 1$ , the discriminant can be expressed as

$$\Delta = \sum_{i,j=1}^{4} \widetilde{h}_{1,ij}(\mathbf{z}^2)(y_i + z_i)(y_j + z_j) = \Delta(\mathbf{z}^2(\mathbf{y} + \mathbf{z})^2).$$

We have explored all the hidden structures in the discriminant  $\Delta$  under given equations  $g_1 = g_2 = g_3 = 0$  in (4.17), (4.18) and (4.19). The degree dependence in  $\Delta$  is determined by u, v and  $m_{xy}, m_{xz}$ , and can be summarized as

$$\Delta \left( \mathbf{y}^{2u(1-m_{xz}+(m_{xy}+m_{xz})(1-uv))} (\mathbf{y} + \mathbf{z})^{2uv(m_{xy}+m_{xz})} \mathbf{z}^{2v((1-m_{xy})+(m_{xy}+m_{xz})(1-uv))} \right) . (4.21)$$

For any given  $u, v, m_{xy}, m_{xz}$  from cut equations of box diagram part, it is a degree four polynomial, and the degree dependence of  $\mathbf{y}, \mathbf{z}$  and  $(\mathbf{y} + \mathbf{z})$  is explicitly shown. We want



**Figure 7**. Lattice convex polytopes associated with polynomial equations. The coordinate is scaled by  $k^2/2$ , where k is the coordinate of lattice segments.

to emphasize that,  $\Delta$  is expressed as above form such that at most two terms in  $\mathbf{y}, \mathbf{z}$  or  $(\mathbf{y} + \mathbf{z})$  could appear at the same time. For all the possible value of  $u, v, m_{xy}, m_{xz}$  from cut equations, the discriminant can be

$$\Delta({\bf y}^2) \ , \ \Delta({\bf y}^4) \ , \ \Delta({\bf z}^2) \ , \ \Delta({\bf z}^4) \ , \ \Delta({\bf y}^2({\bf y}+{\bf z})^2) \ , \ \Delta({\bf z}^2({\bf y}+{\bf z})^2) \ .$$

Then it is possible to compute the mixed volume of polytopes defined by polynomials  $\Delta, g_i, i = 1, ..., 7$ . Naively, these polynomials are associated with 8-dimensional polytope, and it is not easy to compute the 8-dimensional volume. However, since there are four linear equations, we can solve four variables, and the remaining four equations are associated with 4-dimensional volume. It is still not easy to compute arbitrary 4-dimensional volume. But if we always choose to solve  $\{y_3, y_4, z_3, z_4\}$  from four liner equations, then the remaining four variables  $\{\mathbf{y}_s, \mathbf{z}_s\} = \{y_1, y_2, z_1, z_2\}$  are symmetric among  $\{y_1, y_2\}$  or  $\{z_1, z_2\}$ . Then we can treat  $\mathbf{y}_s$  or  $\mathbf{z}_s$  as a lattice line whose segment coordinate equals to the area of triangle in  $\{y_1, y_2\}$  or  $\{z_1, z_2\}$ -plane. An example is shown in the first diagram of Figure (7). The length  $\overline{oa_1} = \overline{ob_1} = \frac{1^2}{2}$ ,  $\overline{oa_2} = \overline{ob_2} = \frac{2^2}{2}$ ,  $\overline{oa_3} = \overline{ob_3} = \frac{3^2}{2}$ , etc. Instead of computing the 4-dimensional volume directly, we compute the 2-dimensional area but with a scaled coordinate. The polytope shown in the first diagram of Figure (7) then has area

$$\frac{\overline{oa_2} + \overline{b_1 c_1}}{2} \times \overline{ob_1} + \frac{\overline{b_1 c_1} + \overline{b_2 c_2}}{2} \times (\overline{ob_2} - \overline{ob_1})$$

$$= \frac{2^2/2 + 2^2/2}{2} \times \frac{1^2}{2} + \frac{2^2/2 + 1^2/2}{2} \times (\frac{2^2}{2} - \frac{1^2}{2}) = \frac{23}{8}.$$

Special attention should be paid to the case when discriminant is given by  $\Delta(\mathbf{y}^2(\mathbf{y}+\mathbf{z})^2)$  or  $\Delta(\mathbf{z}^2(\mathbf{y}+\mathbf{z})^2)$ . Because of the dependence of  $(\mathbf{y}+\mathbf{z})$ , we should treat  $(\mathbf{y}+\mathbf{z})$  as a variable. So when  $\Delta = \Delta(\mathbf{y}^2(\mathbf{y}+\mathbf{z})^2)$ , we should transform the variables  $\mathbf{z} \to \tilde{\mathbf{z}} - \mathbf{y}$  such that the discriminant become  $\Delta(\mathbf{y}^2\tilde{\mathbf{z}}^2)$ . Similarly, when  $\Delta = \Delta(\mathbf{z}^2(\mathbf{y}+\mathbf{z})^2)$ , we should transform the variables  $\mathbf{y} \to \tilde{\mathbf{y}} - \mathbf{z}$  such that the discriminant become  $\Delta(\tilde{\mathbf{y}}^2\mathbf{z}^2)$ . Then we can compute the 4-dimensional mixed volume accordingly. Let us take  $m_{xy} = m_{xz} = 0$  for example. In this case the discriminant is  $\Delta(\mathbf{y}^{2u(1-m_{xz})}\mathbf{z}^{2v(1-m_{xy})})$ , so we do not need to transform variables. The solution of linear equations can be formally written as

$$\mathbf{y}\mapsto\mathbf{y}_s\;,\;\mathbf{z}_s^{m_y'}\quad,\quad\mathbf{z}\mapsto\mathbf{z}_s\;,\;\mathbf{y}_s^{m_z'}\;.$$

In this case, the three quadratic equation  $Q(\mathbf{y}^2)$ ,  $Q(\mathbf{yz})$  and  $Q(\mathbf{z}^2)$  become

$$Q_1'(\mathbf{y}_s^2,\mathbf{y}_s\mathbf{z}_s^{m_y'},\mathbf{z}_s^{2m_y'}) \ \ , \ \ Q_2'(\mathbf{y}_s^{1+m_z'},\mathbf{y}_s\mathbf{z}_s,\mathbf{z}_s^{1+m_y'}) \ \ , \ \ Q_3'(\mathbf{z}_s^2,\mathbf{y}_s^{m_z'}\mathbf{z}_s,\mathbf{y}_s^{2m_z'}) \ .$$

The discriminant can be expressed as

$$\Delta'(\mathbf{y}_s^{2u+2vm_z'}, \mathbf{z}_s^{2v+2um_y'})$$
.

The polytopes associated with these polynomials are plotted in Figure (7).  $New(\Delta')$  is drawn explicitly with given u, v for computation purpose, and the coordinate of vertices of polytopes are marked along the axes. Although these polytopes are plotted universally as triangles, we should note that they dependent on the value of  $m'_y, m'_z$ . For example, if  $m'_y = 0$ ,  $New(Q'_2)$  is a trapezoid. Given the four polytopes  $New(\Delta')$ ,  $New(Q'_1)$ ,  $New(Q'_2)$  and  $New(Q'_3)$  with their coordinates, it is straightforward to draw the Minkowski sum among them. Then we can compute the mixed volume according to formula (A.6). We find that the mixed volume for  $m_{xy} = m_{xz} = 0$  is given by

$$\mathcal{M}(\Delta', Q_1', Q_2', Q_3') = 8(u + v + um_y' + vm_z') . \tag{4.22}$$

Similarly, when  $m_{xy} = 1$ ,  $m_{xz} = 0$ , u = v = 1, we have variables  $\mathbf{y}, \widetilde{\mathbf{z}}$ . The solution of linear equations are given by

$$\mathbf{y}\mapsto\mathbf{y}_s\;,\;\widetilde{\mathbf{z}}_s^{m_y'}\quad,\quad\widetilde{\mathbf{z}}\mapsto\widetilde{\mathbf{z}}_s\;,\;\mathbf{y}_s^{m_{yz}'}\;.$$

In this case, we have

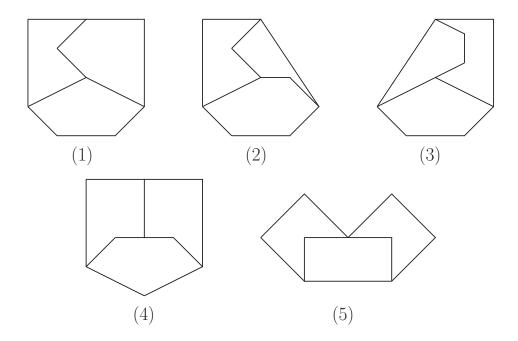
$$Q'_1(\mathbf{y}_s^2, \mathbf{y}_s \widetilde{\mathbf{z}}_s^{m'_y}, \widetilde{\mathbf{z}}_s^{2m'_y})$$
,  $Q'_2(\mathbf{y}_s^{1+m'_{yz}}, \mathbf{y}_s \widetilde{\mathbf{z}}_s, \widetilde{\mathbf{z}}_s^{1+m'_y})$ ,  $Q'_3(\widetilde{\mathbf{z}}_s^2, \mathbf{y}_s^{m'_{yz}} \widetilde{\mathbf{z}}_s, \mathbf{y}_s^{2m'_{yz}})$ .

and  $\Delta'(\mathbf{y}_s^{2+2m'_{yz}}, \widetilde{\mathbf{z}}_s^{2+2m'_y})$ . So the same computation shows that the mixed volume of four polytopes is given by

$$\mathcal{M}(\Delta', Q_1', Q_2', Q_3') = 8(2 + m_y' + m_{yz}'). \tag{4.23}$$

Finally, if  $m_{xz} = 1, m_{xy} = 0, u = v = 1$ , we have variables  $\mathbf{z}, \widetilde{\mathbf{y}}$ . The solution of linear equations is given by

$$\widetilde{\mathbf{y}} \mapsto \widetilde{\mathbf{y}}_s \ , \ \mathbf{z}_s^{m'_{yz}} \quad , \ \ \mathbf{z} \mapsto \mathbf{z}_s \ , \ \widetilde{\mathbf{y}}_s^{m'_z} \quad .$$



**Figure 8**. Remaining three-loop diagrams whose equations of maximal unitarity cut define curves while their sub-two-loop diagrams do not define curves. Every vertex is attached by massive external legs, which are not explicitly shown in the figure.

In this case, we have

$$Q'_{1}(\widetilde{\mathbf{y}}_{s}^{2}, \mathbf{z}_{s}^{m'_{yz}} \widetilde{\mathbf{y}}_{s}, \mathbf{z}_{s}^{2m'_{yz}}) \quad , \quad Q'_{2}(\mathbf{z}_{s}^{1+m'_{yz}}, \mathbf{z}_{s} \widetilde{\mathbf{y}}_{s}, \widetilde{\mathbf{y}}_{s}^{1+m'_{z}}) \quad , \quad Q'_{3}(\mathbf{z}_{s}^{2}, \mathbf{z}_{s} \widetilde{\mathbf{y}}_{s}^{m'_{z}}, \widetilde{\mathbf{y}}_{s}^{2m'_{z}}) \quad ,$$
and  $\Delta'(\widetilde{\mathbf{y}}_{s}^{2+2m'_{z}}, \mathbf{z}_{s}^{2+2m'_{yz}})$ . Then we get
$$\mathcal{M}(\Delta', Q'_{1}, Q'_{2}, Q'_{3}) = 8(2 + m'_{z} + m'_{yz}) \quad . \tag{4.24}$$

Summarizing above discussions, we can express the number of ramified points, which equals to the mixed volume of four polytopes, as

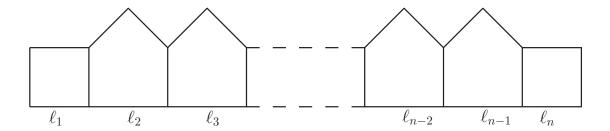
$$N = 8u(1 - m_{xz} + (m_{xy} + m_{xz})(1 - uv))(1 + m'_y) +8uv(m_{xy} + m_{xz})(1 + m'_{yz}) + 8v(1 - m_{xy} + (m_{xy} + m_{xz})(1 - uv))(1 + m'_z) ,$$

which has already been shown in the beginning of this section.

#### 5 More diagrams

#### 5.1 The other three-loop diagrams

In previous section, we have presented a recursive formula for the study of genus of three-loop diagrams whose sub-two-loop diagram also defines a curve. There are still five diagrams which can not be included in this category. They are four Mercedes-logo type diagrams as shown in Figure (8.1) to Figure (8.4), and one ladder type diagram as shown



**Figure 9**. Infinite series of white-house diagrams. Every vertex is attached by massive external legs, which are not explicitly shown in the figure.

in Figure (8.5). Since the sub-two-loop diagram or sub-one-loop diagram does not define curve, so there is no covering map from the original curve to the curve of lower-loop diagram. Because of the highly complicity of algebraic system, it is quite difficult to compute the genus directly. Thus we introduce an algorithm to systematically study the genus based on numerical algebraic geometry. Given an algebraic system of maximal unitarity cut of three-loop diagrams with arbitrary setup of numeric external momenta, it is possible to compute the genus within seconds by this algorithm. It also provides an opportunity of studying the global structure of maximal unitarity cut of four-loop and even higher loop diagrams, where analytic study is almost impossible.

Let us apply the algorithm in studying the five three-loop diagrams considered in this subsection. For each diagram, the corresponding polynomial system of maximal unitarity cut defines an irreducible curve  $C_i$  with each contribution  $\rho_{\pi(b)} = 1$  for every  $b \in B_{C_i}$  and  $\rho_{\infty} = 0$ . Thus, Riemann-Hurwitz formula reduces to

$$g_{\mathcal{C}_i} = -\deg[\mathcal{C}_i] + 1 + \frac{|B_{\mathcal{C}_i}|}{2}$$
.

By computing the degree of curve and the number of branchpoints with the numeric algorithm, we can obtain the genus by above formula,

- For diagram (8.1), we have  $\deg[\mathcal{C}] = 44$ , and  $|B_{\mathcal{C}}| = 152$ , so the genus is g = 33.
- For diagram (8.2), we also have  $\deg[\mathcal{C}] = 44$ , but  $|B_{\mathcal{C}}| = 176$ , so the genus is g = 45.
- For diagram (8.3), we have  $\deg[\mathcal{C}] = 40$ , and  $|B_{\mathcal{C}}| = 136$ , so the genus is g = 29.
- Diagram (8.4) has the most complicated global structure among three-loop diagrams. The curve associated with this diagram has degree  $\deg[\mathcal{C}] = 52$ , and  $|B_{\mathcal{C}}| = 212$ , so the genus is q = 55.
- For the last ladder type diagram (8.5), we have deg[C] = 32, and  $|B_C| = 128$ , so the genus is g = 33.

## 5.2 The white-house diagram

An interesting series of diagrams is shown in Figure (9) to any loops. If n = 1, it is the one-loop triangle diagram, which has  $g_1^{WH} = 0$ . If n = 2, it is the two-loop double-box diagram, which has  $g_2^{WH} = 1$ . The three-loop diagram is the first one that resembles white-house, and it has  $g_3^{WH} = 5$ . Because of its completely resemblance from (n - 1)-loop to n-loop, it is interesting to ask if we can compute the genus to any n-loops by using the information of (n - 1)-loops. Define  $\mathbf{x_k} = \{x_{k1}, x_{k2}, x_{k3}, x_{k4}\}$  as the parametrization variables for the k-th loop. From Figure (9) it is known that there are always two linear equations for each loop, so we can solve two variables in  $\mathbf{x_k}$  using these linear equations to get  $\mathbf{x_k} \mapsto \mathbf{x'_k}$ , where  $\mathbf{x'_k} = \{x_{k1}, x_{k2}\}$ . Then we can compute the genus of n-loop white-house diagram by Riemann-Hurwitz formula from covering map

$$C_{n}^{WH}: \begin{cases} Q_{1}(\mathbf{x_{1}}^{2}) = 0 \\ Q_{2}(\mathbf{x_{1}}\mathbf{x_{2}}') = 0 \\ L_{1}(\mathbf{x_{1}}) = 0 \\ L_{2}(\mathbf{x_{1}}) = 0 \\ + \\ C_{n-1}^{WH} \end{cases} \mapsto C_{n-1}^{WH}: \begin{cases} Q_{3}(\mathbf{x_{2}'}^{2}) = 0 \\ Q_{4}(\mathbf{x_{2}'}\mathbf{x_{3}'}) = 0 \\ \dots \\ Q_{2n-3}(\mathbf{x_{n-1}'}^{2}) = 0 \\ Q_{2n-2}(\mathbf{x_{n-1}'}\mathbf{x_{n}'}) = 0 \\ Q_{2n-1}(\mathbf{x_{n}'}^{2}) = 0 \end{cases}$$

$$(5.1)$$

As usual, equations  $Q_1 = Q_2 = L_1 = L_2 = 0$  of box diagram part define a double covering map, and the ramified points have ramification index  $e_P = 2$ , determined by the discriminant equation  $\Delta = 0$  for given points in curve  $C_{n-1}^{WH}$ . For the box diagram part, since  $m_{xy} = m_{xz} = 0$ , u = 1, v = 0, the discriminant is given by  $\Delta(\mathbf{x'_2}^2)$ . So the ramified points are determined by (2n-2) equations in (2n-2) variables in  $\mathbb{C}^{2n-2}$ . It is simple to compute the number of ramified points for white-house diagram. Since  $\Delta(\mathbf{x'_2}^2) = Q_3(\mathbf{x'_2}^2) = 0$  are two generic quadratic equations in two variables  $\mathbf{x'_2} = \{x_{21}, x_{22}\}$ , by Bézout's theorem, it has four distinct solutions. For each solution  $\{x_{21}^{S_i}, x_{22}^{S_i}\}$ ,  $Q_4(\mathbf{x'_2x'_3}) = Q_5(\mathbf{x'_3}^2) = 0$  are generic equations in  $\mathbf{x'_3}$  of degree one and two, so it has two solutions in  $\{x_{31}, x_{32}\}$ . In total we get  $4 \times 2 = 8$  solutions in  $\{x_{21}, x_{22}, x_{31}, x_{32}\}$ . Recursively, we will get  $4 \times 2^{n-2} = 2^n$  distinct solutions in  $\{x_{21}, x_{22}, \dots, x_{n1}, x_{n2}\}$ . This is due to the properties that loops are only sharing common propagators adjacently in a chain and the solution of linear equations only maps  $\mathbf{x_k} \mapsto \mathbf{x'_k}$  itself. So the Riemann-Hurwitz is given by

$$2g_n^{WH} - 2 = 2(2g_{n-1}^{WH} - 2) + 2^n . (5.2)$$

Given the first entry  $g_1^{WH} = 0$ , it is not hard to solve above recursive formula and get

$$g_n^{WH} = (n-2)2^{n-1} + 1. (5.3)$$

This indeed yields  $g_1^{WH}=0$ ,  $g_2^{WH}=1$ ,  $g_3^{WH}=5$ , and also infinite series of genus such as  $g_4^{WH}=17$ ,  $g_5^{WH}=49$ ,  $g_6^{WH}=129$ , etc. It grows exponentially to the infinity with the increasing of loops, which indicates the complicity of computation in higher-loop amplitudes.

#### 6 Conclusion

For the systematic study of integrand reduction or integral reduction of multi-loop amplitudes by algebraic geometry method, the variety (solution space) of equations by setting

propagators on-shell plays a very important role. These on-shell equations are the generating equations of ideal and Gröbner basis, which are the central objects in determining the set of independent integrand basis. The solution of each irreducible component of reducible ideal determines the parametrization of loop momenta, which greatly affects the evaluation of coefficients for integrand or integral basis. Thus the study on the global structure of on-shell equations is the first step in the process of multi-loop reduction method, and provides a birdview for further explicit computation.

In order to explicitly apply algebraic geometry method to the computation of three-loop integrand or integral reduction, it is necessary as a initial step to elaborate the global structure of the on-shell equations. Since a four-dimensional three-loop integral has twelve parametrization variables for loop momenta, the first category of non-trivial varieties is defined by on-shell equations of three-loop diagrams with eleven propagators. The ideal defined by these diagrams is complex one-dimensional, and it defines an algebraic curve, which is topological equivalent to a Riemann surface. The global structure is completely characterized by the geometric genus of the curve. Since these diagrams are the simplest three-loop diagrams with non-trivial solution space of on-shell equations, they would be the first candidate for applying algebraic geometry methods to the explicit computation of three-loop diagrams. Thus a thorough study on the global structure of three-loop diagrams with eleven propagators can be served as a seed for the further computation of three-loop integrand and integral reduction.

In this paper, we provide a systematic study on the genus of curve defined by maximal unitarity cut of three-loop diagrams with eleven propagators, generalizing the research in [55]. Riemann-Hurwitz formula is used throughout the study. There are in total 21 diagrams. Among them, 16 diagrams have a sub-two-loop diagram whose equations of maximal unitarity cut also define curves. For these diagrams, the genus can be recursively computed from the genus of two-loop double-box and crossed-box diagrams together with the knowledge of ramified points. The recursive formula is given by

$$g = 2g_{\square, \square} - 1 + \frac{N}{2} , \qquad (6.1)$$

where

$$N = 8u(1 - m_{xz} + (m_{xy} + m_{xz})(1 - uv))(1 + m'_y) +8uv(m_{xy} + m_{xz})(1 + m'_{yz}) + 8v(1 - m_{xy} + (m_{xy} + m_{xz})(1 - uv))(1 + m'_z).$$

Note that above formula is general, and independent of the convention of loop momenta. N can be obtained by counting the number of corresponding propagators. So the genus can really be evaluated by just looking at the diagrams.

Besides, there are still five diagrams which can not be analyzed by the recursive formula from information of two-loop diagrams. For these diagrams, we implement an algorithm for Riemann-Hurwitz formula based on numeric algebraic geometry. This algorithm also provides the possibility of studying more complicated algebraic system from four-loop or even higher loop diagrams in future. It can also be applied to study the previous 16

diagrams, and we find that results of the recursive formula and of the algorithm indeed agree.

The genus of 13 ladder type diagrams is given by

Diagram	n m	$\otimes$	<u>\$</u>	$\Leftrightarrow$	➾	$\Diamond$		igorplus	$\Leftrightarrow$	$\triangle$	$\Diamond \Sigma$	₩	
Genus	5	5	9	9	9	13	13	13	13	17	21	21	33

The genus of 8 Mercedes-logo type diagrams is given by

Diagram	$\Box$	$\bigcirc$	$\Box$	W			8	
Genus	9	13	17	21	29	33	45	55

The higher the genus is, the more complicated the algebraic system will be. So a first direct application of above result would be the judgement of the complicity of three-loop diagrams we would like to evaluate. Different from two-loop diagrams where the highest genus is only three, for three-loop diagrams, we can get genus as high as 55. This indicates the highly complicity of three-loop diagrams compared to two-loop diagrams. Curves of different diagrams with the same genus are topological equivalent to each other, we expect that this equivalence would also play some role of relating those different diagrams.

We also present an example beyond three-loop diagrams, by generalizing the simplest g=5 white-house diagram  $\Box\Box$  to any loops. The genus of n-loop white-house diagram is given by

$$g_n^{WH} = (n-2)2^{n-1} + 1$$
.

So we have  $g_3^{WH}=5$ ,  $g_4^{WH}=17$ ,  $g_5^{WH}=49$ , etc. The genus is possible to go to the infinity. Interestingly, the genus of n-loop white-house diagram equals to the genus of (n+2)-dimensional hypercube. This relates the algebraic system of maximal unitarity cut of multi-loop diagrams directly to well-known geometric objects.

An interesting phenomenon is observed in [55] that the genus is always an odd integer. This is further verified by results presented here. We can claim that the genus of curve defined by maximal unitarity cut of any multi-loop diagrams is an odd integer. This can be shown by looking at the on-shell equations of degenerate limit where one external momentum is massless. Assuming that after solving linear equations, the algebraic curve is given by  $I = \langle Q_1, Q_2, \dots, Q_n \rangle$  with (n+1) variables. It is always possible to take one external momentum as massless, and the corresponding quadratic equation factorizes as  $Q_1 = f_1 f_2 = 0$ , where  $f_1, f_2$  are linear.  $f_1, f_2$  are two equivalent branches of quadratic polynomial  $Q_1$ , and ideal I can be primary decomposed into two equivalent irreducible ideals  $I_1 = \langle f_1, Q_2, \dots, Q_n \rangle$ ,  $I_2 = \langle f_2, Q_2, \dots, Q_n \rangle$ . So genus  $g_1$  of curve defined by  $I_1$  equals to the genus of curve defined by  $I_2$ . If there are N intersecting points between two curves, then the genus of original curve defined by I is given by  $g = 2g_1 + N - 1$ . The number N is in fact the number of distinct solutions of zero-dimensional ideal  $I' = \langle f_1, f_2, Q_2, \dots, Q_n \rangle$ . In projective space, according to Bézout's theorem, N is given by the products of degree of each polynomial in I', which is an even integer. This guarantees that the genus is always an odd integer, and explains the puzzle in [55].

As we have mentioned, information of global structure of on-shell equations is the first step to the integrand or integral reduction of multi-loop integral. The genus is a powerful concept that connects the algebraic system of maximal unitarity cut to geometric objects, as hinted in the white-house example. Since so far only a few explicit computation of three-loop integral reduction is done, we still need to wait for more three-loop examples to reveal the connection and also the possible equivalence of different diagrams with the same genus. With the algorithm based on numeric algebraic geometry presented in this paper, it is possible to work out the global structure of curves defined by maximal unitarity cut of four-loop diagrams. However, this information is not urgent, since integrand or integral reduction of four-loop integral is still far from practice. We hope that in future there will be more results of three-loop integrand reduction showing up, so that we can clarify the underlining power of genus. Then it can be similarly generalized to higher loop diagrams.

The global structure of (hyper-)surface, defined by the maximal unitarity cut of L-loop diagram with  $n \leq (4L-2)$  propagators, is still unclear even for two-loop diagrams. This information is important for the computation of two-loop diagrams other than double-box and crossed-box. We hope that the computational algebraic geometry or numeric algebraic geometry methods can still play similar role in the analysis of global structure for those diagrams in future.

## Acknowledgments

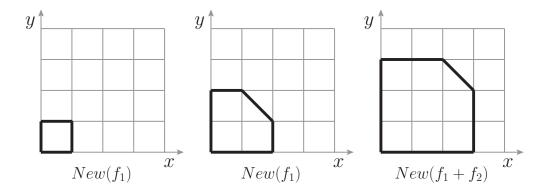
We would like to thank Simon Caron-huot, David Kosower, Michael Stillman for useful discussion. RH would like to thank the Niels Bohr International Academy and Discovery Center, the Niels Bohr Institute for its hospitality. The work of YZ is supported by Danish Council for Independent Research (FNU) grant 11-107241. RH's research is supported by the European Research Council under Advanced Investigator Grant ERC-AdG-228301. DM was supported by a DARPA YFA and NSF DMS-1262428.

#### A Solving polynomial equations as convex polytope

An algebraic system of n polynomial equations in n variables defines a zero-dimensional ideal. In n=2 case, if the algebraic system has finite many zeros in complex plane  $\mathbb{C}^2$ , then Bézout's theorem states that the number of zeros is at most  $deg[f_1]deg[f_2]$ . Generalization to arbitrary n polynomial equations can be similarly understood. If there are finite many zeros in  $\mathbb{C}^n$  for  $f_i=0, i=1,\ldots,n$ , then the up-bound of solutions is  $\prod_{i=1}^n deg[f_i]$ . However, the Bézout's theorem is only valid for generic polynomials. For sparse polynomials, it only gives the up-bound, while the actual number of zeros is usually smaller. For illustration, we take a similar example given in [73]. Two polynomials

$$f_1(x,y) = a_1 + a_2x + a_3xy + a_4y$$
,  $f_2(x,y) = b_1 + b_2x^2y + b_3xy^2 + b_4x^2 + b_5y^2$  (A.1)

have four distinct zeros in  $\mathbb{C}^2$  for generic coefficients  $a_i, b_i$ 's. However, the Bézout's theorem only predicts  $\deg[f_1]\deg[f_2]=6$ . In order to predict the actual number 4 instead of 6,



**Figure 10**. Lattice convex polytopes associated with polynomials, and the computation of mixed area. Each segment of lattice is length 1.

we need to go from Bézout's theorem to Bernstein's theorem. The Bernstein's theorem states that, if two polynomials  $f_1$  and  $f_2$  are bivariate polynomials, then the number of zeros  $f_1(x,y) = f_2(x,y) = 0$  in  $\mathbb{C}^2$  equals to the mixed area of two Newton polytopes  $\mathcal{M}(New(f_1), New(f_2))$ . To understand this theorem, one should first associate the convex polytope to polynomial. A polytope is a subset of  $\mathbb{R}^n$  which is the convex hull of a finite size of points. For example, in  $\mathbb{R}^2$ , the convex hull  $conv\{(0,0),(0,1),(1,0),(1,1)\}$  is a square. For a given polynomial

$$f = c_1 x^{\alpha_1} y^{\beta_1} + c_2 x^{\alpha_2} y^{\beta_2} + \dots + c_m x^{\alpha_m} y^{\beta_m} ,$$

we can associate a Newton convex polytope

$$New(f) = conv\{(\alpha_1, \beta_1), (\alpha_2, \beta_2), \dots, (\alpha_m, \beta_m)\}. \tag{A.2}$$

Since  $\alpha_i, \beta_i$ 's are always non-negative integers, it is a lattice convex polytope. Given two polytopes  $P_1, P_2$ , the Minkowski sum is given by

$$P_1 + P_2 = \{ p_1 + p_2 : p_1 \in P_1, p_2 \in P_2 \} . \tag{A.3}$$

Then the mixed area  $\mathcal{M}(P_1, P_2)$  is given by

$$\mathcal{M}(P_1, P_2) = area(P_1 + P_2) - area(P_1) - area(P_2). \tag{A.4}$$

We can apply the convex polytope method to the example polynomials (A.1), which is shown in Figure (10). The mixed area is given by

$$\mathcal{M}(New(f_1), New(f_2)) = \frac{17}{2} - \frac{7}{2} - 1 = 4$$
.

Following Bernstein's theorem, this equals to the number of zeros for  $f_1 = f_2 = 0$ , which is exactly the case. One remark is that, in computing the mixed area, the two polynomials should be independent. For example, two polynomials  $f'_1 = f_1$ ,  $f'_2 = f_2 + y^3 f_1$  have the same zeros as  $f_1 = f_2 = 0$ . However, if we include the vanishing term  $y^3 f_1$  in  $f'_2$  as vertices

in polytope  $New(f'_2)$ , then we get the wrong result. Before computing the area, we should remove the redundant terms such as  $y^3f_1$  in  $f'_2$ .

The Bernstein's theorem can be generalized to higher dimension. The number of solutions in  $\mathbb{C}^n$  of n polynomials in n variables equals to the mixed volume of n Newton polytopes. The mixed volume of  $P_1, P_2, \ldots, P_n$  in  $\mathbb{R}^n$  is given by formula

$$\mathcal{M}(P_1, \dots, P_n) = \sum_{J \subseteq \{1, 2, \dots, n\}} (-1)^{n-n_J} \cdot volume(\sum_{j \in J} P_j) , \qquad (A.5)$$

where J is the non-empty subsets of  $\{1, 2, ..., n\}$  and  $n_J = 1, 2, ..., n$  is the length of J. The volume is Euclidean volume in  $\mathbb{R}^n$ . For example, in  $\mathbb{R}^4$ , the mixed volume is

$$\mathcal{M}(P_{1}, P_{2}, P_{3}, P_{4}) = volume(P_{1} + P_{2} + P_{3} + P_{4}) - \sum_{1 \leq i < j < k \leq 4} volume(P_{i} + P_{j} + P_{k}) + \sum_{1 \leq i < j \leq 4} volume(P_{i} + P_{j}) - \sum_{1 \leq i \leq 4} volume(P_{i}) . \tag{A.6}$$

### References

- [1] L.M. Brown and R.P. Feynman. Radiative corrections to Compton scattering. *Phys.Rev.*, 85:231–244, 1952.
- [2] G. Passarino and M.J.G. Veltman. One Loop Corrections for e+ e- Annihilation Into mu+ mu- in the Weinberg Model. *Nucl. Phys.*, B160:151, 1979.
- [3] Gerard 't Hooft and M.J.G. Veltman. Scalar One Loop Integrals. Nucl. Phys., B153:365–401, 1979.
- [4] Robin G. Stuart. Algebraic Reduction of One Loop Feynman Diagrams to Scalar Integrals. *Comput.Phys.Commun.*, 48:367–389, 1988.
- [5] Robin G. Stuart and A. Gongora. Algebraic Reduction of One Loop Feynman Diagrams to Scalar Integrals. 2. *Comput.Phys.Commun.*, 56:337–350, 1990.
- [6] L.D. Landau. On analytic properties of vertex parts in quantum field theory. Nucl. Phys., 13:181–192, 1959.
- [7] S. Mandelstam. Determination of the pion nucleon scattering amplitude from dispersion relations and unitarity. General theory. *Phys.Rev.*, 112:1344–1360, 1958.
- [8] Stanley Mandelstam. Analytic properties of transition amplitudes in perturbation theory. *Phys.Rev.*, 115:1741–1751, 1959.
- [9] R.E. Cutkosky. Singularities and discontinuities of Feynman amplitudes. *J.Math.Phys.*, 1:429–433, 1960.
- [10] Zvi Bern, Lance J. Dixon, David C. Dunbar, and David A. Kosower. One loop n point gauge theory amplitudes, unitarity and collinear limits. *Nucl. Phys.*, B425:217–260, 1994.
- [11] Zvi Bern, Lance J. Dixon, David C. Dunbar, and David A. Kosower. Fusing gauge theory tree amplitudes into loop amplitudes. *Nucl. Phys.*, B435:59–101, 1995.
- [12] Z. Bern and A.G. Morgan. Massive loop amplitudes from unitarity. Nucl. Phys., B467:479–509, 1996.

- [13] Ruth Britto, Freddy Cachazo, and Bo Feng. New recursion relations for tree amplitudes of gluons. *Nucl. Phys.*, B715:499–522, 2005.
- [14] Ruth Britto, Freddy Cachazo, Bo Feng, and Edward Witten. Direct proof of tree-level recursion relation in Yang-Mills theory. *Phys.Rev.Lett.*, 94:181602, 2005.
- [15] Ruth Britto, Evgeny Buchbinder, Freddy Cachazo, and Bo Feng. One-loop amplitudes of gluons in SQCD. *Phys.Rev.*, D72:065012, 2005.
- [16] Charalampos Anastasiou, Ruth Britto, Bo Feng, Zoltan Kunszt, and Pierpaolo Mastrolia. D-dimensional unitarity cut method. *Phys.Lett.*, B645:213–216, 2007.
- [17] Charalampos Anastasiou, Ruth Britto, Bo Feng, Zoltan Kunszt, and Pierpaolo Mastrolia. Unitarity cuts and Reduction to master integrals in d dimensions for one-loop amplitudes. JHEP, 0703:111, 2007.
- [18] Ruth Britto, Freddy Cachazo, and Bo Feng. Generalized unitarity and one-loop amplitudes in N=4 super-Yang-Mills. *Nucl. Phys.*, B725:275–305, 2005.
- [19] Zvi Bern, Lance J. Dixon, and David A. Kosower. One loop amplitudes for e+ e- to four partons. *Nucl. Phys.*, B513:3–86, 1998.
- [20] Giovanni Ossola, Costas G. Papadopoulos, and Roberto Pittau. Reducing full one-loop amplitudes to scalar integrals at the integrand level. *Nucl. Phys.*, B763:147–169, 2007.
- [21] Darren Forde. Direct extraction of one-loop integral coefficients. *Phys.Rev.*, D75:125019, 2007.
- [22] R. Keith Ellis, W.T. Giele, and Z. Kunszt. A Numerical Unitarity Formalism for Evaluating One-Loop Amplitudes. *JHEP*, 0803:003, 2008.
- [23] William B. Kilgore. One-loop Integral Coefficients from Generalized Unitarity. 2007.
- [24] Walter T. Giele, Zoltan Kunszt, and Kirill Melnikov. Full one-loop amplitudes from tree amplitudes. JHEP, 0804:049, 2008.
- [25] Giovanni Ossola, Costas G. Papadopoulos, and Roberto Pittau. On the Rational Terms of the one-loop amplitudes. *JHEP*, 0805:004, 2008.
- [26] S.D. Badger. Direct Extraction Of One Loop Rational Terms. JHEP, 0901:049, 2009.
- [27] Janusz Gluza, Krzysztof Kajda, and David A. Kosower. Towards a Basis for Planar Two-Loop Integrals. *Phys.Rev.*, D83:045012, 2011.
- [28] Yang Zhang. Integrand-Level Reduction of Loop Amplitudes by Computational Algebraic Geometry Methods. *JHEP*, 1209:042, 2012.
- [29] Pierpaolo Mastrolia, Edoardo Mirabella, Giovanni Ossola, and Tiziano Peraro. Scattering Amplitudes from Multivariate Polynomial Division. *Phys.Lett.*, B718:173–177, 2012.
- [30] Simon Badger, Hjalte Frellesvig, and Yang Zhang. Hepta-Cuts of Two-Loop Scattering Amplitudes. *JHEP*, 1204:055, 2012.
- [31] Bo Feng and Rijun Huang. The classification of two-loop integrand basis in pure four-dimension. *JHEP*, 1302:117, 2013.
- [32] Ronald H.P. Kleiss, Ioannis Malamos, Costas G. Papadopoulos, and Rob Verheyen. Counting to One: Reducibility of One- and Two-Loop Amplitudes at the Integrand Level. JHEP, 1212:038, 2012.

- [33] Simon Badger, Hjalte Frellesvig, and Yang Zhang. An Integrand Reconstruction Method for Three-Loop Amplitudes. *JHEP*, 1208:065, 2012.
- [34] Pierpaolo Mastrolia, Edoardo Mirabella, Giovanni Ossola, and Tiziano Peraro. Integrand-Reduction for Two-Loop Scattering Amplitudes through Multivariate Polynomial Division. *Phys.Rev.*, D87(8):085026, 2013.
- [35] Pierpaolo Mastrolia, Edoardo Mirabella, Giovanni Ossola, Tiziano Peraro, and Hans van Deurzen. The Integrand Reduction of One- and Two-Loop Scattering Amplitudes. PoS, LL2012:028, 2012.
- [36] Pierpaolo Mastrolia, Edoardo Mirabella, Giovanni Ossola, and Tiziano Peraro. Multiloop Integrand Reduction for Dimensionally Regulated Amplitudes. *Phys.Lett.*, B727:532–535, 2013
- [37] Simon Badger, Hjalte Frellesvig, and Yang Zhang. A Two-Loop Five-Gluon Helicity Amplitude in QCD. *JHEP*, 1312:045, 2013.
- [38] Hans van Deurzen, Gionata Luisoni, Pierpaolo Mastrolia, Edoardo Mirabella, Giovanni Ossola, et al. Multi-leg One-loop Massive Amplitudes from Integrand Reduction via Laurent Expansion. JHEP, 1403:115, 2014.
- [39] F.V. Tkachov. A Theorem on Analytical Calculability of Four Loop Renormalization Group Functions. *Phys.Lett.*, B100:65–68, 1981.
- [40] K.G. Chetyrkin and F.V. Tkachov. Integration by Parts: The Algorithm to Calculate beta Functions in 4 Loops. *Nucl. Phys.*, B192:159–204, 1981.
- [41] S. Laporta. Calculation of master integrals by difference equations. *Phys.Lett.*, B504:188–194, 2001.
- [42] S. Laporta. High precision calculation of multiloop Feynman integrals by difference equations. *Int.J.Mod.Phys.*, A15:5087–5159, 2000.
- [43] Bo Feng, Jun Zhen, Rijun Huang, and Kang Zhou. Integral Reduction by Unitarity Method for Two-loop Amplitudes: A Case Study. *JHEP*, 1406:166, 2014.
- [44] Johannes M. Henn. Multiloop integrals in dimensional regularization made simple. *Phys.Rev.Lett.*, 110(25):251601, 2013.
- [45] Simon Caron-Huot and Johannes M. Henn. Iterative structure of finite loop integrals. *JHEP*, 1406:114, 2014.
- [46] David A. Kosower and Kasper J. Larsen. Maximal Unitarity at Two Loops. Phys. Rev., D85:045017, 2012.
- [47] Kasper J. Larsen. Global Poles of the Two-Loop Six-Point N=4 SYM integrand. *Phys.Rev.*, D86:085032, 2012.
- [48] Simon Caron-Huot and Kasper J. Larsen. Uniqueness of two-loop master contours. JHEP, 1210:026, 2012.
- [49] Henrik Johansson, David A. Kosower, and Kasper J. Larsen. Two-Loop Maximal Unitarity with External Masses. Phys. Rev., D87:025030, 2013.
- [50] Mads Sogaard. Global Residues and Two-Loop Hepta-Cuts. JHEP, 1309:116, 2013.
- [51] Henrik Johansson, David A. Kosower, and Kasper J. Larsen. Maximal Unitarity for the Four-Mass Double Box. *Phys.Rev.*, D89:125010, 2014.

- [52] Mads Sogaard and Yang Zhang. Multivariate Residues and Maximal Unitarity. *JHEP*, 1312:008, 2013.
- [53] Mads Sogaard and Yang Zhang. Unitarity Cuts of Integrals with Doubled Propagators. JHEP, 1407:112, 2014.
- [54] Mads Sogaard and Yang Zhang. Massive Nonplanar Two-Loop Maximal Unitarity. 2014.
- [55] Rijun Huang and Yang Zhang. On Genera of Curves from High-loop Generalized Unitarity Cuts. JHEP, 1304:080, 2013.
- [56] Dhagash Mehta, Yang-Hui He, and Jonathan D. Hauenstein. Numerical Algebraic Geometry: A New Perspective on String and Gauge Theories. *JHEP*, 1207:018, 2012.
- [57] R. Hartshorne. Algebraic Geometry. Graduate Texts in Mathematics. Springer, 1977.
- [58] C. Maclean and D. Perrin. Algebraic Geometry: An Introduction. Universitext. Springer, 2007.
- [59] Daniel J. Bates, Chris Peterson, Andrew J. Sommese, and Charles W. Wampler. Numerical computation of the genus of an irreducible curve within an algebraic set. J. Pure Appl. Algebra, 215(8):1844–1851, 2011.
- [60] Jonathan D. Hauenstein and Andrew J. Sommese. Membership tests for images of algebraic sets by linear projections. Appl. Math. Comput., 219(12):6809–6818, 2013.
- [61] Daniel J. Bates, Jonathan D. Hauenstein, Andrew J. Sommese, and Charles W. Wampler. Numerically solving polynomial systems with Bertini, volume 25 of Software, Environments, and Tools. Society for Industrial and Applied Mathematics (SIAM), Philadelphia, PA, 2013.
- [62] Andrew J. Sommese and Charles W. Wampler, II. The numerical solution of systems of polynomials. World Scientific Publishing Co. Pte. Ltd., Hackensack, NJ, 2005. Arising in engineering and science.
- [63] Dhagash Mehta. Numerical Polynomial Homotopy Continuation Method and String Vacua. Adv. High Energy Phys., 2011:263937, 2011.
- [64] Jonathan Hauenstein, Yang-Hui He, and Dhagash Mehta. Numerical elimination and moduli space of vacua. *JHEP*, 1309:083, 2013.
- [65] Jonathan D. Hauenstein and Charles W. Wampler. Isosingular sets and deflation. Found. Comput. Math., 13(3):371–403, 2013.
- [66] Jonathan D. Hauenstein, Andrew J. Sommese, and Charles W. Wampler. Regeneration homotopies for solving systems of polynomials. *Math. Comp.*, 80(273):345–377, 2011.
- [67] Jonathan D. Hauenstein, Andrew J. Sommese, and Charles W. Wampler. Regenerative cascade homotopies for solving polynomial systems. Appl. Math. Comput., 218(4):1240–1246, 2011.
- [68] Daniel J. Bates, Jonathan D. Hauenstein, Chris Peterson, and Andrew J. Sommese. A numerical local dimensions test for points on the solution set of a system of polynomial equations. SIAM J. Numer. Anal., 47(5):3608–3623, 2009.
- [69] Andrew J. Sommese, Jan Verschelde, and Charles W. Wampler. Symmetric functions applied to decomposing solution sets of polynomial systems. SIAM J. Numer. Anal., 40(6):2026–2046, 2002.
- [70] Jonathan D Hauenstein and Charles W Wampler. Numerical algebraic intersection using regeneration. 2013.

- [71] Daniel J. Bates, Daniel A. Brake, Jonathan D. Hauenstein, Andrew J. Sommese, and Charles W. Wampler. Homotopies to compute points on connected components.
- [72] Daniel R. Grayson and Michael E. Stillman. Macaulay2, a software system for research in algebraic geometry. Available at http://www.math.uiuc.edu/Macaulay2/.
- [73] Bernd Sturmfels. Solving systems of polynomial equations, volume 97. American Mathematical Soc.