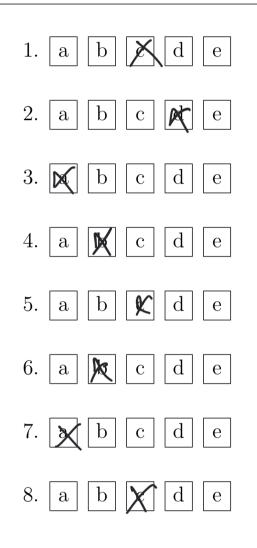
Math 20580	Name:
Midterm 3	Instructor:
April 20, 2023	Section:
Calculators are NOT allowed.	Do not remove this answer page – you will return the whole exam.

You will be allowed 75 minutes to do the test. You may leave earlier if you are finished.

There are 8 multiple choice questions worth 7 points each and 4 partial credit questions each worth 11 points. Record your answers by placing an \times through one letter for each problem on this answer sheet.

Sign the pledge. "On my honor, I have neither given nor received unauthorized aid on this Exam":



Multiple Choice.

9.			
10.			
11.			
12.			
			_

Total.

Part I: Multiple choice questions (7 points each)

1. Which of the following is an eigenvalue of $A = \begin{bmatrix} 1 & -1 \\ 1 & 1 \end{bmatrix}$ corresponding to the eigenvector $\vec{x} = \begin{bmatrix} i \\ 1 \end{bmatrix}$? (a) $\lambda = 1 + 3i$ (b) $\lambda = i$ (c) $\lambda = 1 + i$ (d) $\lambda = 1$ (e) $\lambda = -1$ $\begin{bmatrix} \begin{pmatrix} -1 \\ 1 & 1 \end{bmatrix}$ (c) $\begin{bmatrix} i \\ 1 & 1 \end{bmatrix} = \begin{bmatrix} i \\ i + 1 \end{bmatrix}$ $= (i + 1) \begin{bmatrix} i \\ 1 \end{bmatrix}$

2. Let
$$W = \left\{ \begin{bmatrix} x \\ y \\ z \end{bmatrix} \in \mathbb{R}^3 : x + y - z = 0 \right\}$$
. What is the dimension of the orthogonal complement W^{\perp} of W ?

(a) 3 (b) 0 (c) 2 (d) 1 (e) None

$$W = \operatorname{Span} \left\{ \begin{bmatrix} 1 \\ -1 \end{bmatrix} \right\}^{2}$$

3. Consider the orthogonal vectors $\vec{w_1} = \begin{bmatrix} 1 \\ 0 \\ -1 \end{bmatrix}$ and $\vec{w_2} = \begin{bmatrix} 1 \\ 1 \\ 1 \end{bmatrix}$. The distance from the vector

$$\vec{x} = \begin{bmatrix} 1\\3\\-1 \end{bmatrix} \text{ to } W = \text{Span}\{\vec{w}_1, \vec{w}_2\} \text{ is:}$$

$$\begin{pmatrix} a \\ b \end{pmatrix} \sqrt{6} \qquad (b) \ 1 \qquad (c) \ \sqrt{2} \qquad (d) \ 0 \qquad (e) \ \sqrt{3}$$

$$p^{N} o'_{N} (\vec{X}) = \vec{X} \cdot \vec{w}_1 \quad \vec{w}_1 \quad \vec{v} \quad \vec{X} \cdot \vec{w}_2$$

$$= \frac{2}{2} \vec{w}_1 \quad + \frac{2}{3} \vec{w}_2 = \begin{bmatrix} 2\\1\\0 \end{bmatrix}$$

$$\Rightarrow p^{m} p_{W} (\vec{X}) = \begin{bmatrix} 1\\3\\-1 \end{bmatrix} - \begin{bmatrix} 2\\3\\-1 \end{bmatrix} - \begin{bmatrix} 2\\0\\0 \end{bmatrix} = \begin{bmatrix} -1\\2\\-1 \end{bmatrix}, \quad \text{distance} = \sqrt{1^2 + 2^2 + 1^2} = \sqrt{6}$$

4. The matrix
$$A = \begin{bmatrix} 1 & 3 \\ -1 & 1 \\ 0 & 1 \end{bmatrix}$$
 factors as $A = QR$, where $Q = \begin{bmatrix} 1/\sqrt{2} & 2/3 \\ -1/\sqrt{2} & 2/3 \\ 0 & 1/3 \end{bmatrix}$ and R is:
(a) $\begin{bmatrix} 1/\sqrt{2} & 1/3 \\ 0 & 1 \end{bmatrix}$ (b) $\begin{bmatrix} \sqrt{2} & \sqrt{2} \\ 0 & 3 \end{bmatrix}$ (c) $\begin{bmatrix} 1 & -1 \\ 0 & 1 \end{bmatrix}$
(d) $\begin{bmatrix} \sqrt{3} & 1 \\ 0 & -\sqrt{2} \end{bmatrix}$ (e) $\begin{bmatrix} 2/3 & 1/3 \\ \sqrt{2} & \sqrt{2} \end{bmatrix}$
 $Q = Q^{T}A = \int \sqrt{\sqrt{2} - \sqrt{2}} \int \begin{bmatrix} 1 & 3 \\ \sqrt{2} & \sqrt{2} \end{bmatrix}$

$$= \begin{bmatrix} x_{1} & x_{2} \\ 2/3 & 2/3 \\ 0 \end{bmatrix} \begin{bmatrix} -1 \\ 0 \\ 0 \end{bmatrix}$$
$$= \begin{bmatrix} x_{2} & x_{3} \\ 0 & 3 \end{bmatrix}$$

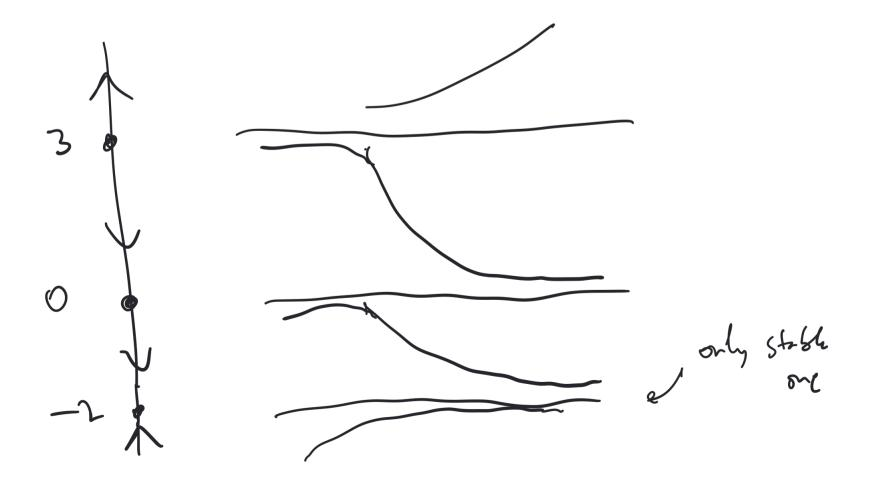
5. Let y(x) be the unique solution of the initial value problem

$$x^{2} = 4 \quad \longrightarrow \sqrt{4 - x^{2}} y'' + \frac{x}{x^{2} + 1} y' + 5y = \frac{1}{x^{2} - 5x + 4}, \quad y(0) = 1, \quad y'(0) = 7.$$
What is the largest interval where $y(x)$ is defined?
(a) $x \ge 0$ (b) $-2 \le x \le 2$ (c) $-2 < x < 1$ (d) $-2 < x < 2$ (e) $x < 2$
(e) $x < 2$
(f) $y'(0) = 7.$
(f) $y'(0) = 7.$
(g) $y'(0) = 7.$
(g) $y'(0) = 7.$
(h) $-2 \le x \le 2$ (c) $-2 < x < 1$ (d) $-2 < x < 2$ (e) $x < 2$
(f) $y'(0) = 7.$
(g) $y'(0) = 7.$
(g) $y'(0) = 7.$
(g) $y'(0) = 7.$
(h) $y'(0) = 7.$
(

6. Find all stable critical values (also known as stable equilibrium solutions) for the autonomous system du

(a)
$$y = 3, y = 0, y = -2$$

(b) $y = 3$
(c) $y = 3, y = 0$
(c) $y = 3, y = 0$
(c) $y = 3, y = 0$



7.

J

$$f(x) = f(x) = f(x) = \frac{1}{2}$$

$$\frac{dy}{dx} \left(-\frac{3}{2} \right) = \frac{1}{2}$$

$$(x) = \frac{1}{2}$$

$$(x$$

 $f(1) = \frac{1}{4} + c = \frac{5}{4} - 5(c = 1) \implies y = \frac{x^{+}}{4} + x^{3}$

8. Which of the following is a solution to the initial value problem?

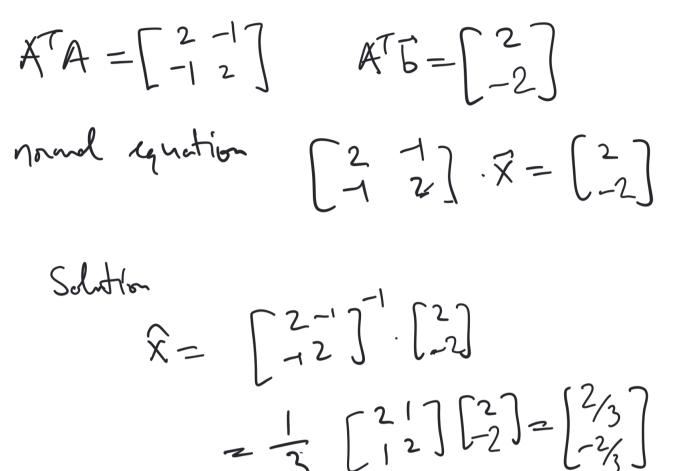
Part II: Partial credit questions (11 points each). Show your work.

- - (b) Find an orthonormal basis for V from the orthogonal basis found in part (a).

$$\begin{split} \|\vec{v}_{1}\| &= \sqrt{4} = 2 \\ \|\vec{v}_{2}\| &= \sqrt{4 + 1} = \sqrt{6} \\ \|\vec{v}_{2}\| &= \sqrt{4 + 1} = \sqrt{6} \\ \|\vec{v}_{3}\| &= \sqrt{1 + 1} + 9 = \sqrt{12} \\ \int \frac{1}{2} \left(-\frac{1}{1}\right) \frac{1}{16} \left(-\frac{2}{1}\right) \frac{1}{16} \left(-\frac{1}{1}\right) \frac$$

10. Let
$$A = \begin{bmatrix} 1 & -1 \\ 0 & 1 \\ 1 & 0 \end{bmatrix}$$
 and $\vec{b} = \begin{bmatrix} 1 \\ -1 \\ 1 \end{bmatrix}$.

(a) Find the least squares solution to the equation $A\vec{x} = \vec{b}$.



(b) Find the vector in the column space of A which is closest to \dot{b} .

$$\begin{split} \mathbf{\hat{b}} &= \mathbf{\hat{A}} \hat{\mathbf{x}} \\ &= \begin{bmatrix} 1 & -1 \\ 0 & 1 \end{bmatrix} \cdot \begin{bmatrix} 2/3 \\ -2/3 \end{bmatrix} \\ &= \begin{bmatrix} 4/3 \\ -2/3 \\ 2/3 \end{bmatrix} \end{split}$$

11. Consider the differential equation $\left(e^{y} - \sin(x)\right)dx + \left(xe^{y} - \frac{3}{y}\right)dy = 0.$ (a) Show that the equation is exact.

$$M_y = e^y$$
 $M_y = N_x$
 $N_x = e^y$ So the ef

(b) Find the general implicit solution and express it in the form f(x, y) = c.

(c) Find the implicit solution that satisfies the initial condition y(0) = e.

- 12. Willy has a tank containing 10 gallons of milk which initially contains 1 pound of chocolate powder. The well-mixed chocolate milk in the tank is drained at a rate of 3 gallons per hour, and Willy pumps in chocolate milk with a concentration of 1 pound of chocolate powder per gallon at a rate of 3 gallons per hour.
 - (a) Set up an initial value problem for the amount y(t) in pounds of chocolate powder in the tank after t hours.

(b) Solve the initial value problem to find an explicit formula for y(t).

Γ

$$\int \frac{dy}{10-y} = \int \frac{3}{10} dt$$

$$-\ln(10-y) = \frac{3t}{10} + c \qquad y(0) = (10-y) = -\ln q = c$$

$$= 25 -\ln(10-y) = \frac{3t}{10} - \ln q$$

$$= 25 -\ln(10-y) = \frac{3t}{10} - \ln q$$

$$= 25 -\ln(10-y) = \frac{3t}{10} - \ln q$$

$$= 1 e^{\frac{3t}{10}} = 1 e^{\frac{3t}{10}} = 1 e^{-\frac{3t}{10}} = 1 e^{-\frac{3t}{10}} = 1 e^{-\frac{3t}{10}}$$