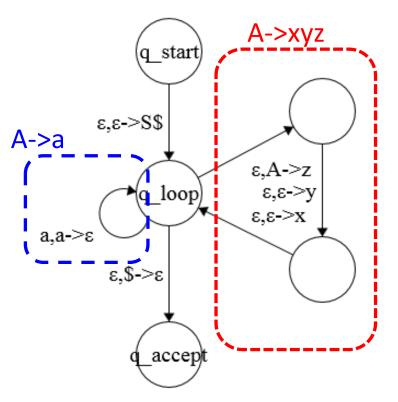
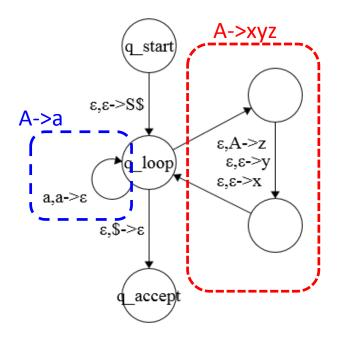
## (pp. 117-124) PDAs and CFGs (Sec. 2.2)

- A language is context free iff all strings in L can be generated by some context free grammar
- Theorem 2.20: L is Context Free iff a PDA accepts it
  - I.e. if L is context free than some PDA accepts it
  - AND if a PDA accepts L, then it is context free
- Outline of proof: must prove in both directions
  - If language A is CF, then we show construction of a PDA P
    - Use stack to keep the right hand of the intermediate string that includes the leftmost variable on top
    - Create transition rules from grammar rules
    - Use nondeterministic choice of rules to match terminals
  - If a PDA P recognizes L, then L is CF
    - Proof by constructing a CFG from P that matches

- (p117) 1<sup>st</sup> part: if G=(V,Σ,R,S) is CFG for L, then some PDA P=(Q,Σ,Γ,δ,q<sub>start</sub>,F) accepts it
  - Proof: Build the PDA from the Grammar
  - Overview of proof by construction
  - Assume G=(V,∑,R,S)
    - $\Gamma_{\epsilon} = V \cup \sum U \{\$, \epsilon\}$ 
      - = Alphabet + non-terminals + special characters \$, ε
    - 3 common states: q<sub>start</sub>, q<sub>loop</sub>, q<sub>accept</sub>
      - $F = \{q_{accept}\}$
      - Additional states added for each grammar rule
        - Extra states for rules like A->xyz
        - Self-loop on q<sub>loop</sub> for rules like A->a

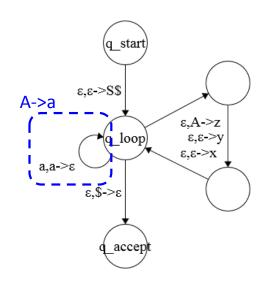




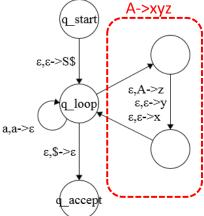
## • Overview of PDA P in operation (see Fig. 2.26):

- Start with pushing "S\$" onto stack (with S on top)
  - Used \$ to mark bottom of stack
- Repeatedly loop around state q<sub>loop</sub>
  - If stack top is \$, enter accept state
  - If stack top is non-terminal A, select an edge (nondeterministically) based on one of rules for A
    - Pop the variable
    - Push the RHS (in reverse order leftmost on top)
  - If stack top is terminal "a", next symbol on input must be "a" to be accepted. Pop a.

- Formal Construction of P from Grammar
  - Remember PDA transition rule specifies pair (q, x)
    - q is next state
    - x is character to push on stack
  - $Q = \{q_{start}, q_{loop}, q_{accept}\} U E$ 
    - q<sub>loop</sub> is special state where all grammar rules start & end
    - E = all states generated by grammar rules as discussed below
  - $F = \{ q_{accept} \}$
  - Add startup transitions to push S\$ on start
    - $\delta(q_{start}, \epsilon, \epsilon) = \{(q_1, \$)\}, q_1 \text{ a new state in E}$
    - δ(q<sub>1</sub>, ε, ε) ={(q<sub>loop</sub>, S)}
    - Note shorthand "single edge" ε, ε->S\$
  - For each terminal a in  $\Sigma$ , add the following self-loop
    - δ(q<sub>loop</sub>, a, a) ={(q<sub>loop</sub>, ε)} (We match the a and pop from stack)
  - To detect acceptance, add rule
    - δ(q<sub>loop</sub>, ε, \$) ={(q<sub>accept</sub>, ε)}



- (p.118 ) For kth rule S->u<sub>1</sub>u<sub>2</sub>...u<sub>L</sub>, u<sub>i</sub> from  $\sum U V$ 
  - $\delta(q_{loop}, \epsilon, S)$  includes  $(q_{k,1}, u_L)$ ,  $q_{k,1}$  a new state
  - Add L-1 transitions to push  $u_1u_2...u_{L-1}$  onto stack, with  $u_1$  on top as follows
    - δ(q<sub>k,1</sub>, ε, ε) = {(q<sub>k,2</sub>, u<sub>L-1</sub>)}, q<sub>k,2</sub> a new state in E
    - δ(q<sub>k,2</sub>, ε, ε) = {(q<sub>k,3</sub>, u<sub>L-2</sub>)}, q<sub>k,3</sub> a new state in E



Shorthand

a,s->z

ε,ε->y

 $\varepsilon.\varepsilon > x$ 

ε,ε->w

a,s->wxyz

- ...
- δ(q<sub>k,L-2</sub>, ε, ε) = {(q<sub>k,L-1</sub>, u<sub>2</sub>)}, q<sub>l</sub> a new state in E
- $\delta(q_{k,L-1}, \epsilon, \epsilon) = \{(q_{loop}, u_1)\}$
- (p. 119, Fig. 2.23) Book uses shorthand a,s->w
  (w a string) on edge for sequence of steps:

- ε,ε->W<sub>n-1</sub>
- ...
- ε,ε->w<sub>1</sub>
- (p. 120) Final machine looks like Fig.2.24
- (p.120) Example problem Fig.2.25
- (p. 155) See also problems 2.5, 2.7, 2.9 esp. 2.11, and create PDAs from CFGs 2.13, 2.14. 2.46

(p. 121) Now prove if some PDA accepts L, L must be CF

- Outline:
  - Generate variable  $A_{pq}$  in G for pair of states  $p \ \& q$  in P
  - Generate rules for A<sub>pq</sub> that correspond to strings that cause transitions between the 2 states p & q
    - When stack starts as empty at p
    - And ends as empty at q
    - I.e. nothing needed or left on stack
  - Make start variable that has "or" of all variables A<sub>pq</sub> where p is start state and q is a final state
    - This will collect all strings from start to finish

- Again by construction of a CFG
  - Modify P slightly
    - Ensure a single accept state q<sub>accept</sub>
      - From any prior accept state, add set of transitions that ensure stack is empty before final accept state
    - Ensure each transition *either* pushes *or* pops *but not both* or neither
      - If a transition does <u>both</u> (δ(q,a,x)->{(q',y)},...),
        - add new intermediate state
        - Transition from original state does pop: a,x->ε
        - Transition from new state does push: ε,ε->y
      - If a transition does <u>neither</u>  $(\delta(q, \varepsilon, \varepsilon) \rightarrow \{(q', \varepsilon)\},$ 
        - add new state and select any terminal x
        - Transition from original state pushes x: a,ε->x
        - Transition from new state pops that x:  $\varepsilon,x->\varepsilon$

- Now construct G = (V,∑,R,S)
  - ∑ the same
  - $V = {A_{pq} | p, q in Q} 1$  symbol for each pair of states
  - S = A<sub>q0,qaccept</sub>
  - Construct grammar rules R as follows
    - For each p,q,r,s in Q, u in  $\Gamma$ , and a,b in  $\Sigma$ 
      - If  $\delta(p, a, \varepsilon)$  contains (r,u) (we are pushing u)
      - And  $\delta(s, b, u)$  contains  $(q, \epsilon)$  (we are popping u)
      - Then add grammar rule A<sub>pq</sub> -> aA<sub>rs</sub>b
      - Notes on what this does:
        - From state p we push a u and go to state r
        - From state r we can get to state s via transitions that leave nothing new on stack above u
        - Transition from s to u P pops the original u
        - See P. 122 Fig. 2.29 for stack changes
    - For each p,q,r in Q
      - Then add grammar rule A<sub>pq</sub> -> A<sub>pr</sub>A<sub>rs</sub>
      - Again nothing added from p to q
      - See p. 122 Fig. 2.28
    - For each p in Q
      - Then add grammar rule  $A_{pp}$  ->  $\epsilon$

- (p. 123) Claim 2.30. If variable A<sub>pq</sub> generates string x, then x can bring P from state p with an empty stack to state q with empty stack
  - Proof by induction on # of steps in derivation of x
  - Basis step: it took 1 step
    - Only grammar rules with no RHS variables are  $A_{pp}$ -> $\epsilon$
    - i.e. ε must take P from p to p without pushing anything onto empty stack, or attempting a pop
  - Induction Hypothesis: assume true for derivations of length at most k, k≥1.
  - Induction step: prove true for derivations of length k+1
    - Suppose A<sub>pq</sub>=\*>x (x a string) with k+1 steps
    - Two possibilities: A<sub>pq</sub> -> aA<sub>rs</sub>b or A<sub>pq</sub> =>A<sub>pr</sub>A<sub>rq</sub>
      - First case: A<sub>pq</sub> -> aA<sub>rs</sub>b for some a,b, r,s
        - A<sub>rs</sub> must have generated y where x = ayb
          - But this must have happened in k steps, so P can go from r to s on empty stack
          - Because  $A_{pq} \rightarrow aA_{rs}b$  is a rule in G
            - $\delta(p, a, \epsilon)$  contains (r, u) for some u
              - i.e. it pushes u
            - and  $\delta(s, b, u)$  contains (q,  $\epsilon$ )
              - i.e. it pops u

- Thus if P starts at p with empty stack
  - After reading a it goes to state r with u on stack
  - Then reading y brings P to s and leaves u on stack
- Second case: A<sub>pq</sub> =>A<sub>pr</sub>A<sub>rq</sub>
  - Assume x=yz where
    - A<sub>pr</sub>=>y in at most k steps
    - A<sub>rs</sub>=>z in at most k steps
- Then induction hypothesis says y can bring P from p to r, and z can bring P from r to q, with empty stacks on both ends
- (p.123) Claim 2.31: If we can bring P from p to q with empty stacks on both sides then Apq generates x
- (p. 124) Corollary 2.32. Every regular language is CF.
  - Every regular language recognized by some DFA
  - Every DFA is a PDA
  - All languages accepted by a PDA are CFL
- Sample: convert Fig. 2.15 (p. 115) back to CFG
- Also attempt: (p. 116) Fig. 2.17 and 2.18, (p.120) 2.26
- Also try Probs. 2.11, 2.12,
  - and convert grammars of problems 2.13, 2.14, 2.19, <u>2.46</u>