Acemoglu and Angrist

Americans with Disability Act

- Requires that employers accommodate disabled workers
- Outlaws discrimination based on disabilities
- Passed in July 1990, effective July 1992

2

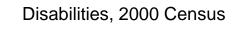
- Originally applied to firms w/ 25+
 employees
- Expanded to 15+ in 1994

- · Enforced by EEOC and courts
- EEOC tries to resolve the dispute, if not, provides ability for plaintiff to sue in court
- Remedies: hiring, back wages, reinstatement, back wages, accommodations, and legal fees (attorney, court costs, expert witness costs)
- Firms can be fined
 - \$50K for <100 employees
 - \$300K for larger employees

- Motivation:
 - Low labor force participation, employent and earnings of those with disabilities
- From 1992-97

з

- 91K ADA claims files w/ EEOC
 - 29% failure to accommodate
 - 9% discrimination at the hiring stage
 - 63% wrongful termination

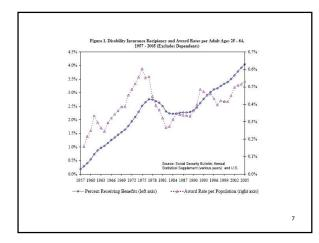


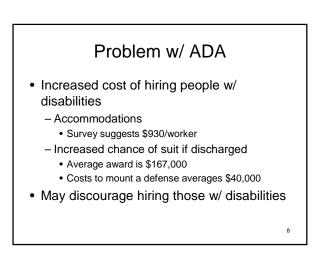
- 9.3 million aged 5+ have sensory disability
- 21.2 million 5+ have disability limiting physical activity
- 12.4 million have physical or emotional disability
- 21.3 million 16-64 have a condition that impacts their ability to work

5

Employment and earnings People aged 21-64, 2000 Census

 % Employed - With disability 56.6% (21% lower) - Without 77.2% Worked full time/full year - With disability 39.3% (31% lower) Without 57.2% Median earnings - With disability \$28,308 (17% lower) - Without \$33,970 6





Data

- March CPS
- Asks all participants employment/income data for the previous year
 - Earnings, weeks worked, usual hours/week
- Data from 1988-1997 March CPS
 Data for calendar years 1987-1996
- Men and women, aged 21-58
- Generate results for various subsamples

9

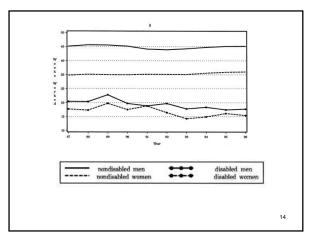
Key question in CPS

- "Does [respondent] have a health problem or a disability which prevents him/her from working or which limits the kind or amount of work he/she can do?"
- Disability is self reported

10

Difference in Difference Employed							
	1988	1995	Difference				
Disabled	0.42	0.35	-0.07	-			
Not	0.88	0.88	0.00				
Difference			-0.07	_			
				12			

Difference in Difference Weekly earnings							
	1988	1995	Difference				
Disabled	\$358	\$294	-\$64	-			
Not	\$447	\$422	-\$5				
Difference			-\$59	-			
				13			



Econometric model

- Difference in difference
- Have data before/after law goes into effect
- Treated group disabled
- Control non-disabled
- Treatment variable is interaction - Disabled * 1992 and after

- $Y_{it} = X_{it}\pi + D_i\delta + Year_t\gamma_t + Year_tD_{it}\alpha_t + \epsilon_{it}$
- Y_{it} = labor market outcome, person i year t
 X_{it} vector of individual characteristics
- D_{it} =1 if disableld
- Year_t = year effect
- Year, D_{it} = complete set of year x disability interactions

15

16

